

Survey Response Counts

Section: Purpose and Direction

One of the Alexandra			Strongly Agree	Agree	Neutral	Disagree	Strongly	Not Applicable	Total
Question / Institution			%	%	%	%	Disagree	%	%
			_				%		
1. Our school's purpose	l alsa Chana Ilimb Cabaal	Average Score	35%	47.5%	8.75%	6.25%	0%	2.5%	100%
statement is clearly focused on student	Lake Shore High School	4.04	35%	47.5%	8.75%	6.25%	0%	2.5%	100%
success.	Total		35%	47.5%	8.75%	6.25%	0%	2.5%	100%
2. Our school's purpose	Lake Shore High School	Average Score	13.75%	36.25%	33.75%	7.5%	2.5%	6.25%	100%
statement is formally reviewed and revised		3.32	13.75%	36.25%	33.75%	7.5%	2.5%	6.25%	100%
with involvement from parents.	Total		13.75%	36.25%	33.75%	7.5%	2.5%	6.25%	100%
3. Our school has	Laka Chara High Cahaal	Average Score	25%	47.5%	17.5%	7.5%	1.25%	1.25%	100%
established goals and a plan for improving	Lake Shore High School	3.84	25%	47.5%	17.5%	7.5%	1.25%	1.25%	100%
student learning.	. •		25%	47.5%	17.5%	7.5%	1.25%	1.25%	100%
Total		24.58%	43.75%	20%	7.08%	1.25%	3.33%	100%	

Section: Governance and Leadership

Question / Institution	Question / Institution			Agree	Neutral	Disagree	Strongly	Not Applicable	Total
aussion, monauon			%	%	%	%	Disagree %	%	%
4. Our school's	Average Score		23.29%	45.21%	19.18%	8.22%	2.74%	1.37%	100%
governing body operates responsibly and	Lake Shore High School	3.74	23.29%	45.21%	19.18%	8.22%	2.74%	1.37%	100%
functions effectively.	To	tal	23.29%	45.21%	19.18%	8.22%	2.74%	1.37%	100%
5. Our school's	Lake Shore High School	Average Score	20.55%	35.62%	36.99%	2.74%	1.37%	2.74%	100%
governing body does not interfere with the	Lake Shore High School	3.63	20.55%	35.62%	36.99%	2.74%	1.37%	2.74%	100%
operation or leadership of our school.		otal	20.55%	35.62%	36.99%	2.74%	1.37%	2.74%	100%



			Strongly Agree	Agree	Neutral	Disagree	Strongly	Not Applicable	Total
Question / Institution			%	%	%	%	Disagree	%	%
			_			_	%		
6. Our school has high	Lake Shore High School	Average Score	30.14%	50.68%	8.22%	8.22%	1.37%	1.37%	100%
expectations for		3.96	30.14%	50.68%	8.22%	8.22%	1.37%	1.37%	100%
students in all classes.	Total		30.14%	50.68%	8.22%	8.22%	1.37%	1.37%	100%
7. Our school shares	Lake Chare High Cohool	Average Score	16.44%	53.42%	17.81%	5.48%	2.74%	4.11%	100%
responsibility for student learning with its	Lake Shore High School	3.63	16.44%	53.42%	17.81%	5.48%	2.74%	4.11%	100%
stakeholders.	Total		16.44%	53.42%	17.81%	5.48%	2.74%	4.11%	100%
8. Our school	Lake Shore High School	Average Score	27.4%	41.1%	17.81%	12.33%	1.37%	0%	100%
communicates effectively about the		3.81	27.4%	41.1%	17.81%	12.33%	1.37%	0%	100%
school's goals and activities.	Total		27.4%	41.1%	17.81%	12.33%	1.37%	0%	100%
9. Our school provides	Laka Chara Himb Cabaal	Average Score	24.66%	36.99%	27.4%	8.22%	0%	2.74%	100%
opportunities for stakeholders to be	Lake Shore High School	3.7	24.66%	36.99%	27.4%	8.22%	0%	2.74%	100%
involved in the school.	Total		24.66%	36.99%	27.4%	8.22%	0%	2.74%	100%
Total			23.74%	43.84%	21.23%	7.53%	1.6%	2.05%	100%

Section: Teaching and Assessing for Learning

			Strongly Agree	Agree	Neutral	Disagree	Strongly	Not Applicable	Total
Question / Institution			%	%	%	%	Disagree	%	%
			1				%		
10. All of my child's	Lake Shore High School	Average Score	27.54%	42.03%	17.39%	10.14%	2.9%	0%	100%
teachers provide an equitable curriculum that		3.81	27.54%	42.03%	17.39%	10.14%	2.9%	0%	100%
meets his/her learning needs.	Total		27.54%	42.03%	17.39%	10.14%	2.9%	0%	100%
11. All of my child's	Lake Shore High School	Average Score	18.84%	50.72%	20.29%	8.7%	0%	1.45%	100%
teachers give work that		3.75	18.84%	50.72%	20.29%	8.7%	0%	1.45%	100%
challenges my child.	Total		18.84%	50.72%	20.29%	8.7%	0%	1.45%	100%
12. All of my child's			28.99%	36.23%	23.19%	10.14%	1.45%	0%	100%
eachers use a variety of teaching strategies and	Lake Shore High School	3.81	28.99%	36.23%	23.19%	10.14%	1.45%	0%	100%
learning activities.	To	tal	28.99%	36.23%	23.19%	10.14%	1.45%	0%	100%



			Strongly Agree	Agree	Neutral	Disagree	Strongly	Not Applicable	Total
Question / Institution			%	%	%	%	Disagree %	%	%
13. All of my child's		Average Score	23.19%	24.64%	30.43%	17.39%	4.35%	0%	100%
teachers meet his/her learning needs by	Lake Shore High School	3.45	23.19%	24.64%	30.43%	17.39%	4.35%	0%	100%
individualizing instruction.	To	otal	23.19%	24.64%	30.43%	17.39%	4.35%	0%	100%
14. All of my child's	Lake Chara High Cahaal	Average Score	20.29%	30.43%	23.19%	17.39%	4.35%	4.35%	100%
teachers work as a team	Lake Shore High School 3.32		20.29%	30.43%	23.19%	17.39%	4.35%	4.35%	100%
to help my child learn.	To	otal	20.29%	30.43%	23.19%	17.39%	4.35%	4.35%	100%
15. All of my child's	Later Observation Calcard	Average Score	28.99%	34.78%	18.84%	11.59%	2.9%	2.9%	100%
teachers help me to understand my child's	Lake Shore High School	3.67	28.99%	34.78%	18.84%	11.59%	2.9%	2.9%	100%
progress.	Total		28.99%	34.78%	18.84%	11.59%	2.9%	2.9%	100%
16. All of my child's	Later Observation Calcard	Average Score	23.19%	34.78%	15.94%	17.39%	4.35%	4.35%	100%
teachers keep me informed regularly of	Lake Shore High School	3.42	23.19%	34.78%	15.94%	17.39%	4.35%	4.35%	100%
how my child is being graded.	Total		23.19%	34.78%	15.94%	17.39%	4.35%	4.35%	100%
17. All of my child's	Lake Shore High School	Average Score	24.64%	46.38%	11.59%	11.59%	2.9%	2.9%	100%
teachers report on my child's progress in easy		3.7	24.64%	46.38%	11.59%	11.59%	2.9%	2.9%	100%
to understand language.	Total		24.64%	46.38%	11.59%	11.59%	2.9%	2.9%	100%
18. My child sees a	Lake Chara High Cahaal	Average Score	17.39%	36.23%	28.99%	17.39%	0%	0%	100%
relationship between what is being taught and	Lake Shore High School	3.54	17.39%	36.23%	28.99%	17.39%	0%	0%	100%
his/her everyday life.	To	otal	17.39%	36.23%	28.99%	17.39%	0%	0%	100%
19. My child knows the	Later Observation Calcard	Average Score	36.23%	56.52%	2.9%	2.9%	0%	1.45%	100%
expectations for learning	Lake Shore High School	4.22	36.23%	56.52%	2.9%	2.9%	0%	1.45%	100%
in all classes.	To	tal	36.23%	56.52%	2.9%	2.9%	0%	1.45%	100%
20 My child has at least	Later Observation Calcard	Average Score	30.43%	40.58%	23.19%	2.9%	1.45%	1.45%	100%
20. My child has at least one adult advocate in	Lake Shore High School	3.91	30.43%	40.58%	23.19%	2.9%	1.45%	1.45%	100%
the school.	To	otal	30.43%	40.58%	23.19%	2.9%	1.45%	1.45%	100%
21. My child is given		Average Score	23.19%	44.93%	20.29%	10.14%	1.45%	0%	100%
multiple assessments to measure his/her	Lake Shore High School	3.78	23.19%	44.93%	20.29%	10.14%	1.45%	0%	100%
understanding of what was taught.	To	Total		44.93%	20.29%	10.14%	1.45%	0%	100%



Question / Institution	Question / Institution			Agree	Neutral	Disagree	Strongly	Not Applicable	Total
			%	%	%	%	Disagree %	%	%
22. My child has up-to-		Average Score	30.43%	31.88%	27.54%	10.14%	0%	0%	100%
date computers and other technology to	Lake Shore High School	3.83	30.43%	31.88%	27.54%	10.14%	0%	0%	100%
learn.	Total		30.43%	31.88%	27.54%	10.14%	0%	0%	100%
23. My child has access	Lake Chare High Cahaal	Average Score	27.54%	36.23%	26.09%	2.9%	2.9%	4.35%	100%
to support services based on his/her	Lake Shore High School	3.7	27.54%	36.23%	26.09%	2.9%	2.9%	4.35%	100%
identified needs. Total		27.54%	36.23%	26.09%	2.9%	2.9%	4.35%	100%	
Total		25.78%	39.03%	20.7%	10.77%	2.07%	1.66%	100%	

Section: Resources and Support Systems

			Strongly Agree	Agree	Neutral	Disagree	Strongly	Not Applicable	Total
Question / Institution			%	%	%	%	Disagree	%	%
							%		
24. Our school provides	Laka Chara High Cahaal	Average Score	30.88%	48.53%	13.24%	5.88%	1.47%	0%	100%
qualified staff members to support student	Lake Shore High School 4.01		30.88%	48.53%	13.24%	5.88%	1.47%	0%	100%
learning.	Total		30.88%	48.53%	13.24%	5.88%	1.47%	0%	100%
25. Our school provides	Laka Chara High Cahaal	Average Score	26.47%	39.71%	25%	8.82%	0%	0%	100%
an adequate supply of learning resources that	Lake Shore High School	3.84	26.47%	39.71%	25%	8.82%	0%	0%	100%
are current and in good condition.	Total		26.47%	39.71%	25%	8.82%	0%	0%	100%
26. Our school provides	Lake Chara High Cahaal	Average Score	35.29%	42.65%	20.59%	1.47%	0%	0%	100%
a safe learning	Lake Shore High School	4.12	35.29%	42.65%	20.59%	1.47%	0%	0%	100%
environment.	To	otal	35.29%	42.65%	20.59%	1.47%	0%	0%	100%
27. Our school provides	Lake Chara High Cahaal	Average Score	29.41%	48.53%	19.12%	1.47%	1.47%	0%	100%
students with access to a variety of information	Lake Shore High School	4.03	29.41%	48.53%	19.12%	1.47%	1.47%	0%	100%
resources to support their learning.	То	otal	29.41%	48.53%	19.12%	1.47%	1.47%	0%	100%



Question / Institution				Agree	Neutral	Disagree	Strongly Disagree	Not Applicable	Total
			%	%	%	%	%	- %	%
28. Our school provides	Laka Chana Hinb Cabaal	Average Score	33.82%	25%	26.47%	10.29%	4.41%	0%	100%
excellent support services (e.g.,	Lake Shore High School 3.74		33.82%	25%	26.47%	10.29%	4.41%	0%	100%
counseling, and/or career planning).	То	tal	33.82%	25%	26.47%	10.29%	4.41%	0%	100%
29. Our school provides	Lake Shore High School	Average Score	38.24%	47.06%	10.29%	4.41%	0%	0%	100%
opportunities for students to participate in	Lake Shore High School	4.19	38.24%	47.06%	10.29%	4.41%	0%	0%	100%
activities that interest them.	Total		38.24%	47.06%	10.29%	4.41%	0%	0%	100%
30. Our school ensures	Lake Shore High School	Average Score	30.88%	38.24%	25%	4.41%	1.47%	0%	100%
that the facilities support		3.93	30.88%	38.24%	25%	4.41%	1.47%	0%	100%
student learning.	To	tal	30.88%	38.24%	25%	4.41%	1.47%	0%	100%
31. Our school ensures	Lake Shore High School	Average Score	17.65%	35.29%	39.71%	2.94%	2.94%	1.47%	100%
the effective use of	Lake Shore High School	3.57	17.65%	35.29%	39.71%	2.94%	2.94%	1.47%	100%
financial resources.	То	tal	17.65%	35.29%	39.71%	2.94%	2.94%	1.47%	100%
32. Our school ensures	Laka Chara High Cahaal	Average Score	22.06%	44.12%	25%	4.41%	2.94%	1.47%	100%
that instructional time is protected and	Lake Shore High School	3.74	22.06%	44.12%	25%	4.41%	2.94%	1.47%	100%
interruptions are minimized.	То	otal	22.06%	44.12%	25%	4.41%	2.94%	1.47%	100%
	Total		29.41%	41.01%	22.71%	4.9%	1.63%	0.33%	100%

Section: Using Results for Continuous Improvement

Question / Institution			Strongly Agree	Agree %	Neutral %	Disagree %	Strongly Disagree	Not Applicable %	Total
				,,	,,	,,,	%	70	,,
33. Our school ensures			28.36%	37.31%	20.9%	10.45%	1.49%	1.49%	100%
that all staff members monitor and report the	Lake Shore High School	3.76	28.36%	37.31%	20.9%	10.45%	1.49%	1.49%	100%
achievement of school goals.		otal	28.36%	37.31%	20.9%	10.45%	1.49%	1.49%	100%





			Strongly Agree	Agree	Neutral	Disagree	Strongly	Not Applicable	Total
Question / Institution			%	%	%	%	Disagree %	%	%
34. My child is prepared	Laka Okawa Ulak Oakaal	Average Score	31.34%	47.76%	10.45%	8.96%	1.49%	0%	100%
for success in the next	Lake Shore High School	3.99	31.34%	47.76%	10.45%	8.96%	1.49%	0%	100%
school year.	Total		31.34%	47.76%	10.45%	8.96%	1.49%	0%	100%
35. My child has	Laka Chara Himb Cabaal	Average Score		32.84%	14.93%	17.91%	2.99%	2.99%	100%
administrators and teachers that monitor	Lake Shore High School	3.57	28.36%	32.84%	14.93%	17.91%	2.99%	2.99%	100%
and inform me of his/her learning progress.	To	Total		32.84%	14.93%	17.91%	2.99%	2.99%	100%
Total			29.35%	39.3%	15.42%	12.44%	1.99%	1.49%	100%

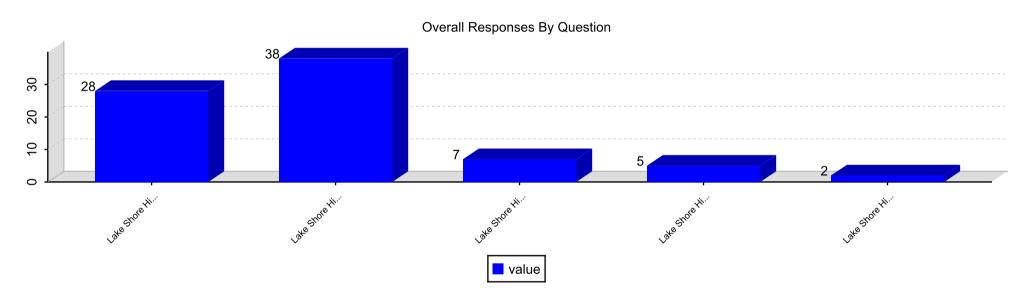


Responses By Section and Question

Section: Purpose and Direction

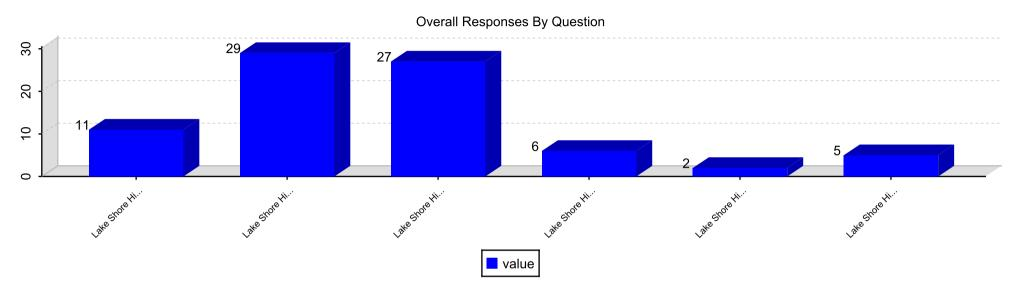
Responses By Question

Question 1. Our school's purpose statement is clearly focused on student success.

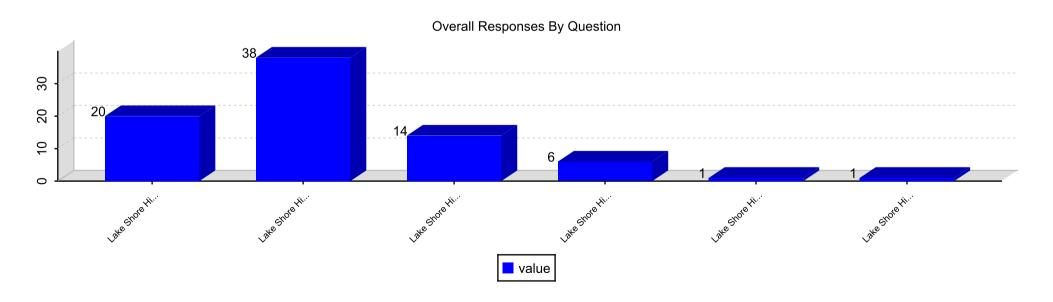


Question 2. Our school's purpose statement is formally reviewed and revised with involvement from parents.





Question 3. Our school has established goals and a plan for improving student learning.

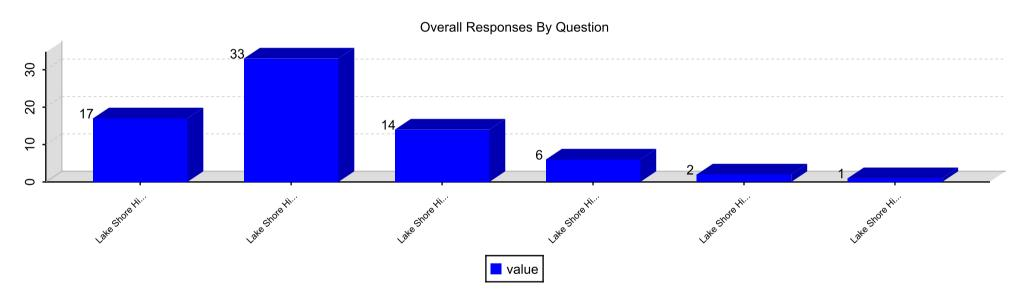




Section: Governance and Leadership

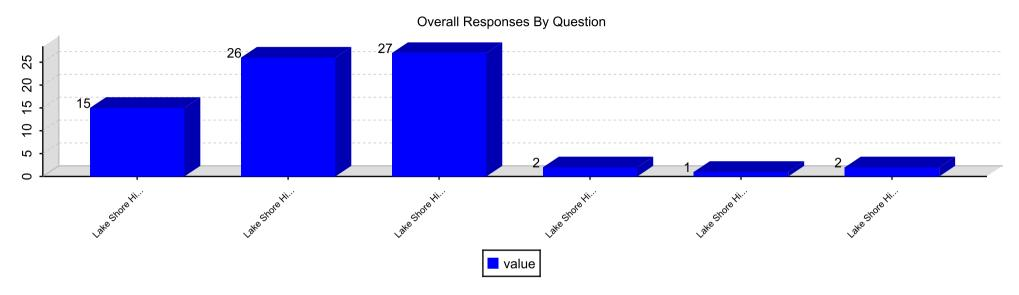
Responses By Question

Question 4. Our school's governing body operates responsibly and functions effectively.

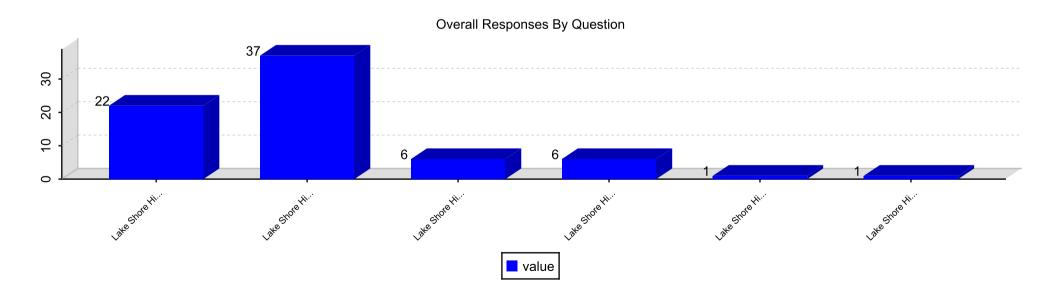


Question 5. Our school's governing body does not interfere with the operation or leadership of our school.

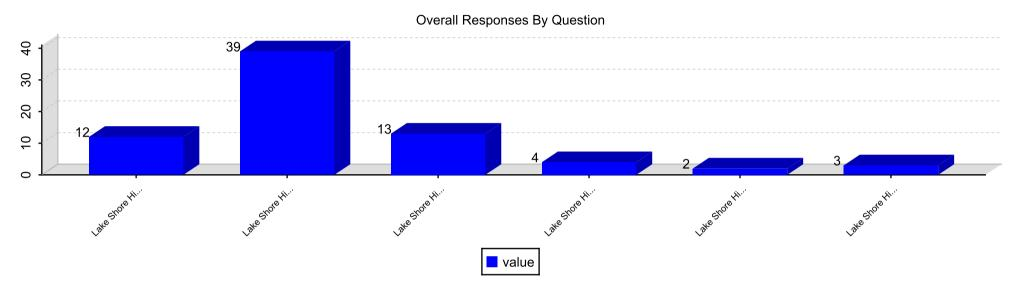




Question 6. Our school has high expectations for students in all classes.

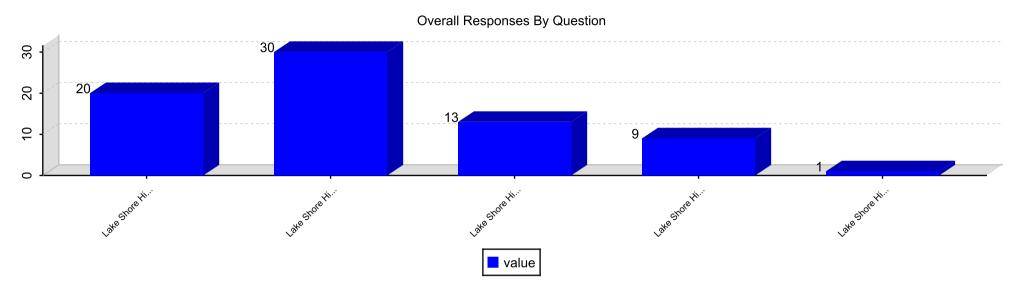


Question 7. Our school shares responsibility for student learning with its stakeholders.

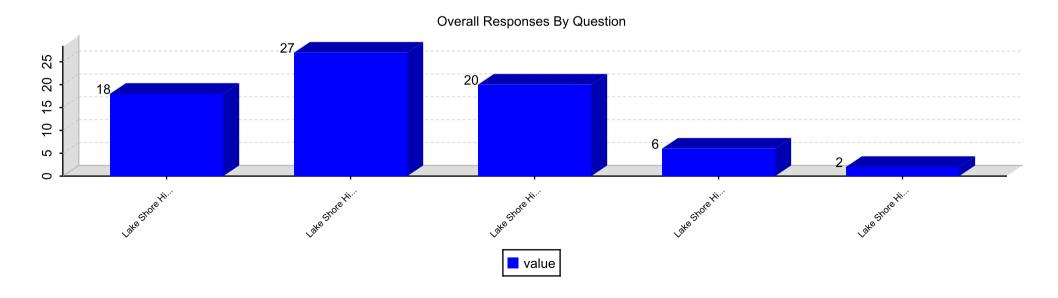


Question 8. Our school communicates effectively about the school's goals and activities.





Question 9. Our school provides opportunities for stakeholders to be involved in the school.

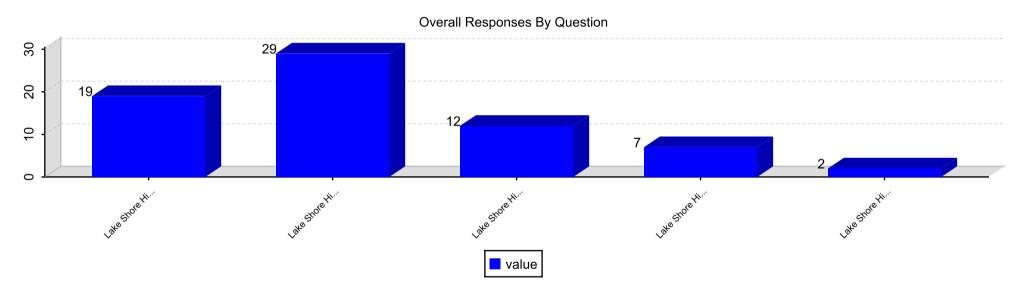




Section: Teaching and Assessing for Learning

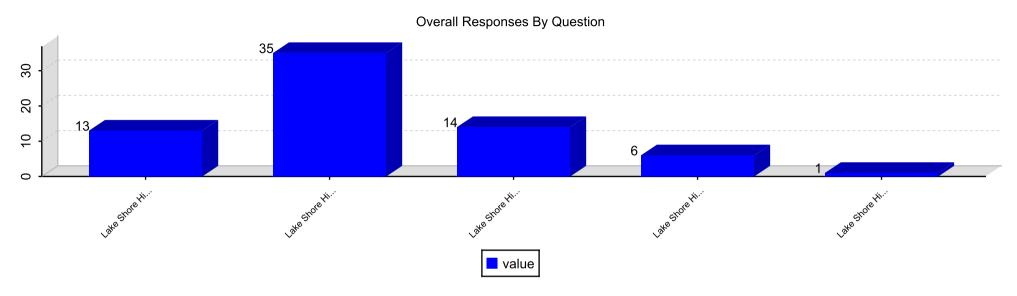
Responses By Question

Question 10. All of my child's teachers provide an equitable curriculum that meets his/her learning needs.

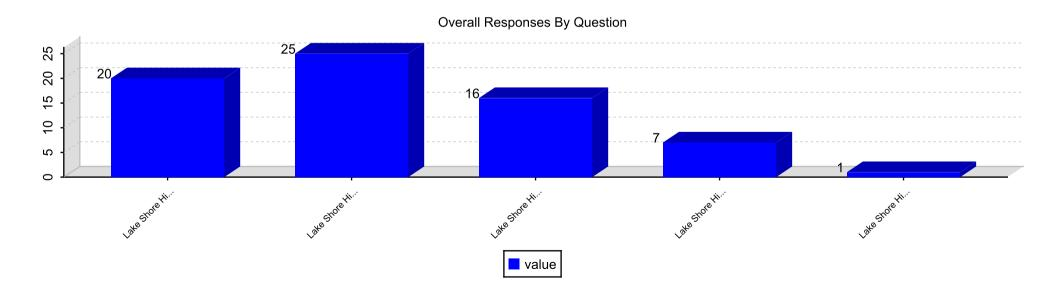


Question 11. All of my child's teachers give work that challenges my child.

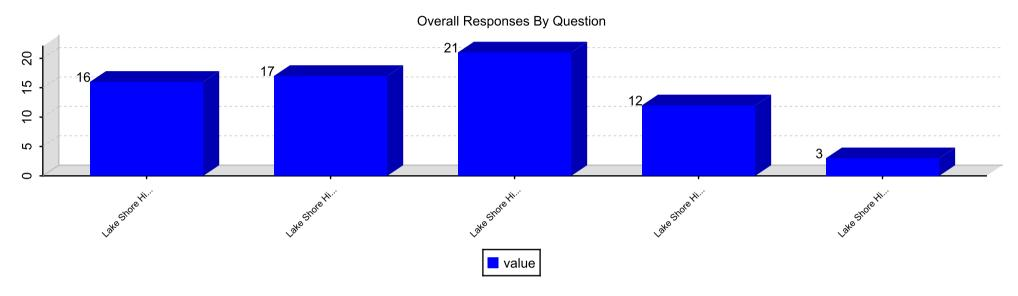




Question 12. All of my child's teachers use a variety of teaching strategies and learning activities.

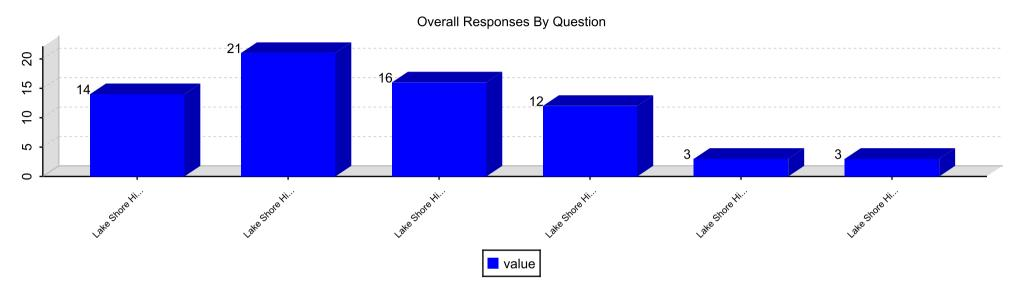


Question 13. All of my child's teachers meet his/her learning needs by individualizing instruction.

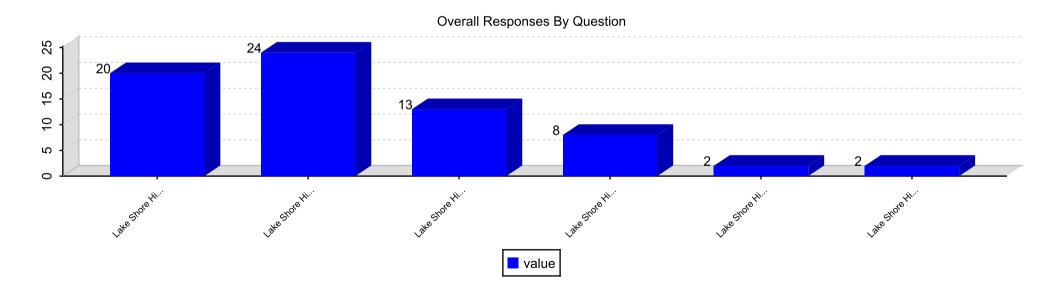


Question 14. All of my child's teachers work as a team to help my child learn.

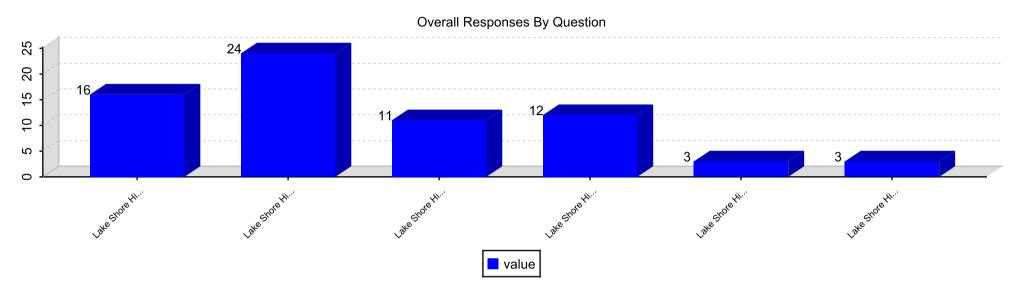




Question 15. All of my child's teachers help me to understand my child's progress.

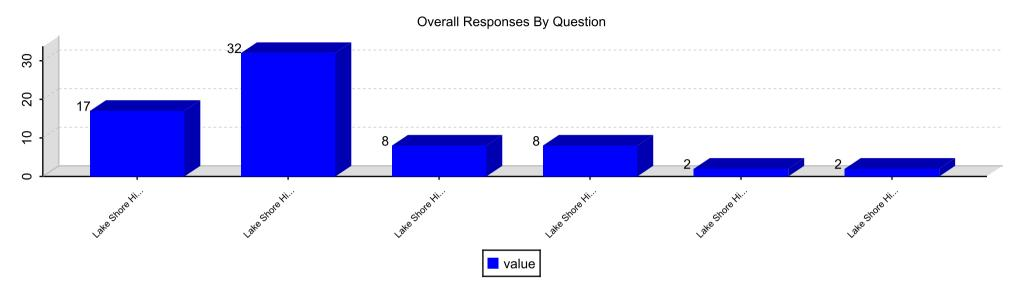


Question 16. All of my child's teachers keep me informed regularly of how my child is being graded.

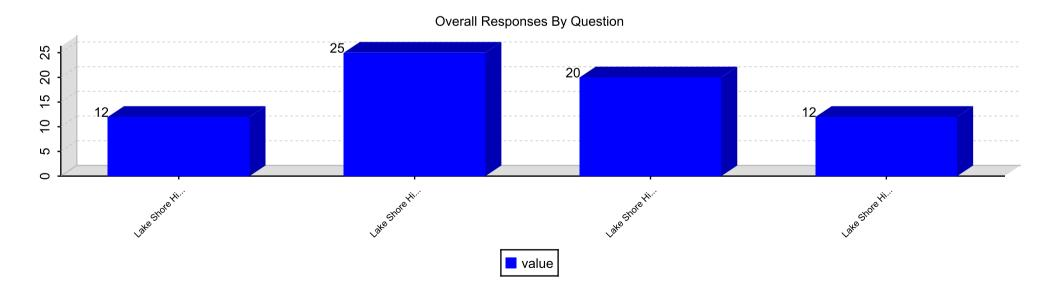


Question 17. All of my child's teachers report on my child's progress in easy to understand language.

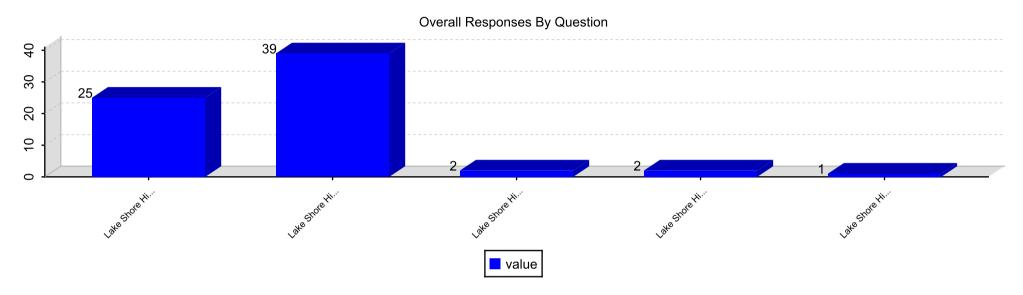




Question 18. My child sees a relationship between what is being taught and his/her everyday life.

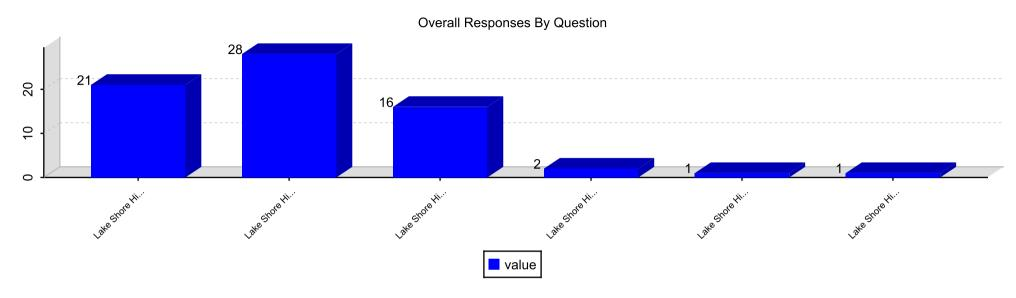


Question 19. My child knows the expectations for learning in all classes.

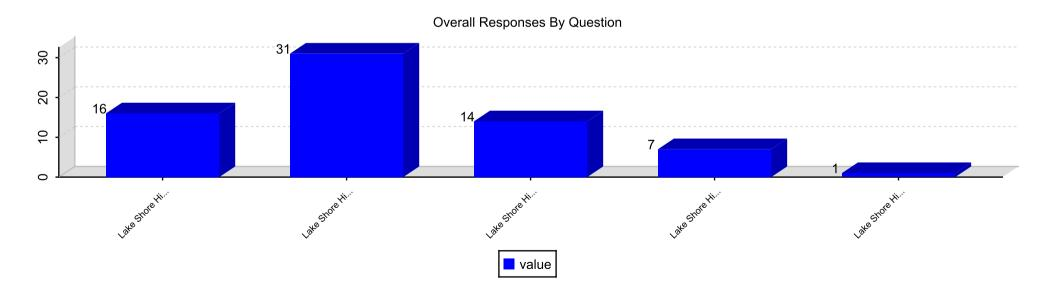


Question 20. My child has at least one adult advocate in the school.

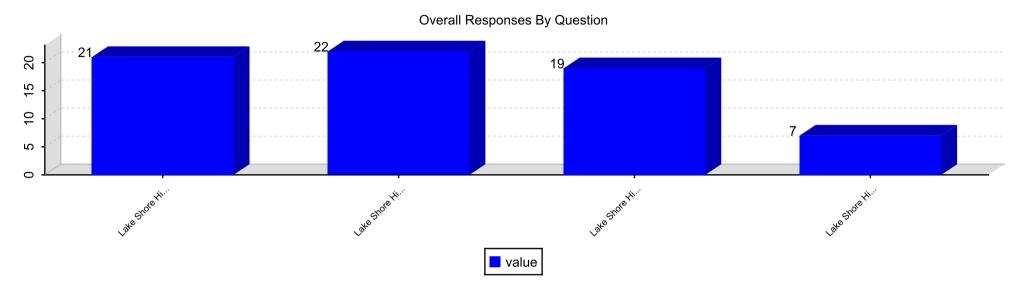




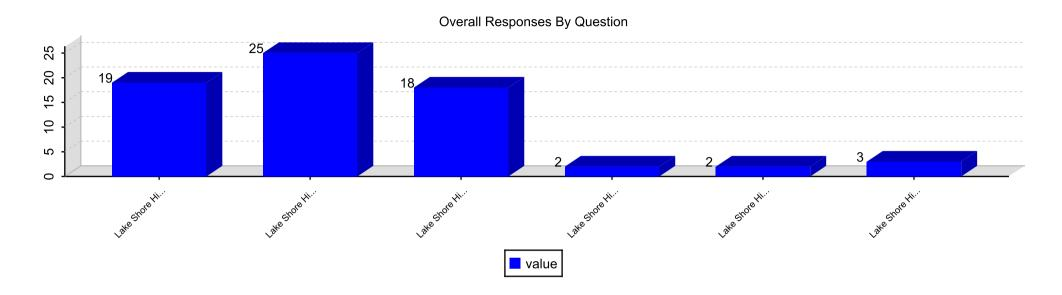
Question 21. My child is given multiple assessments to measure his/her understanding of what was taught.



Question 22. My child has up-to-date computers and other technology to learn.



Question 23. My child has access to support services based on his/her identified needs.

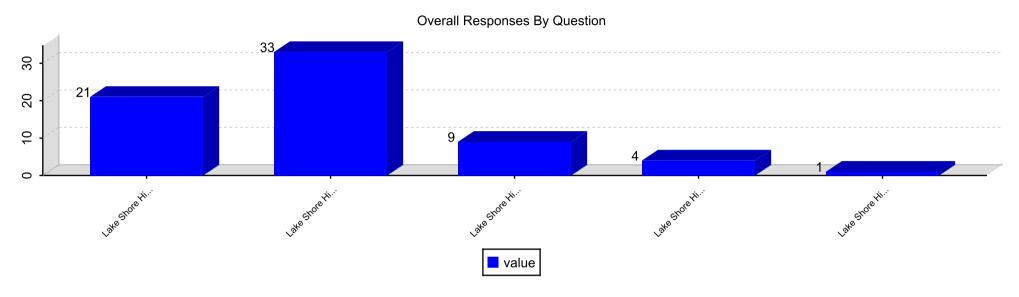


Section: Resources and Support Systems

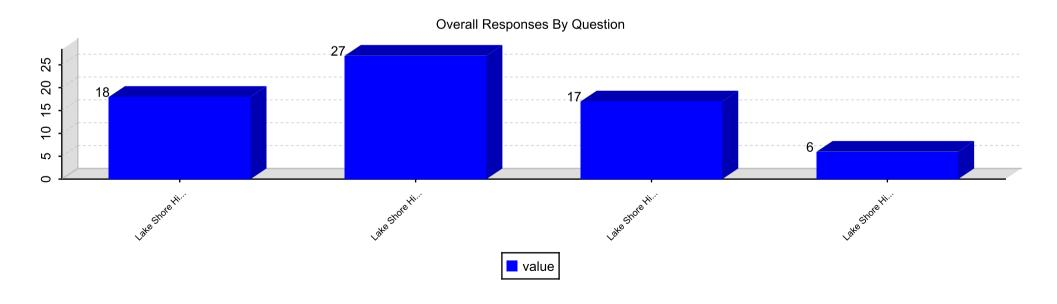
Responses By Question

Question 24. Our school provides qualified staff members to support student learning.

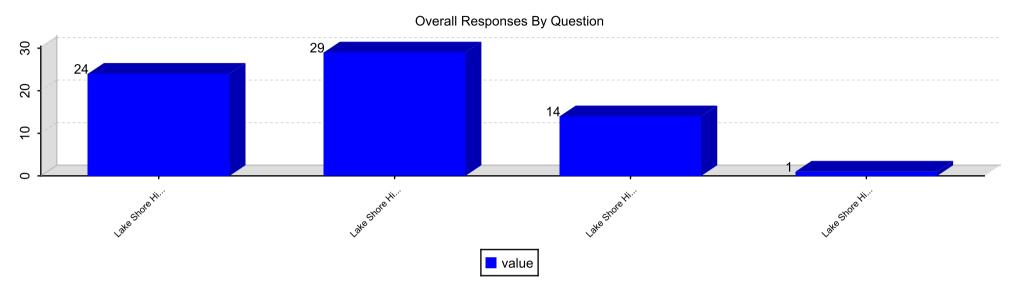




Question 25. Our school provides an adequate supply of learning resources that are current and in good condition.

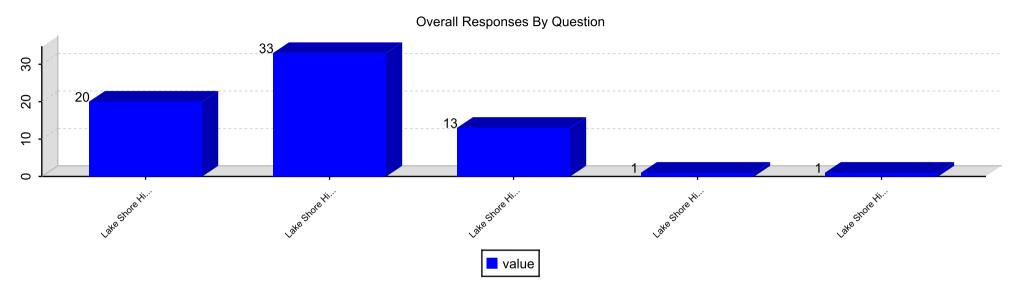


Question 26. Our school provides a safe learning environment.

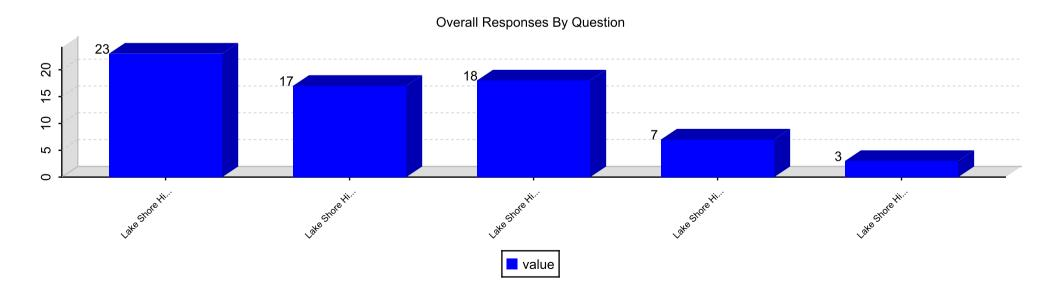


Question 27. Our school provides students with access to a variety of information resources to support their learning.

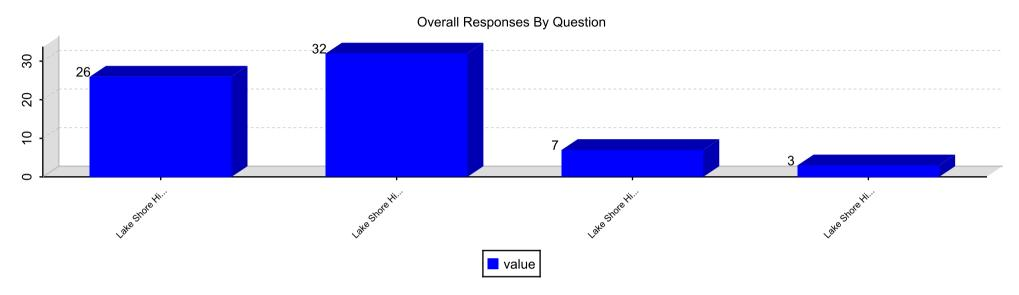




Question 28. Our school provides excellent support services (e.g., counseling, and/or career planning).

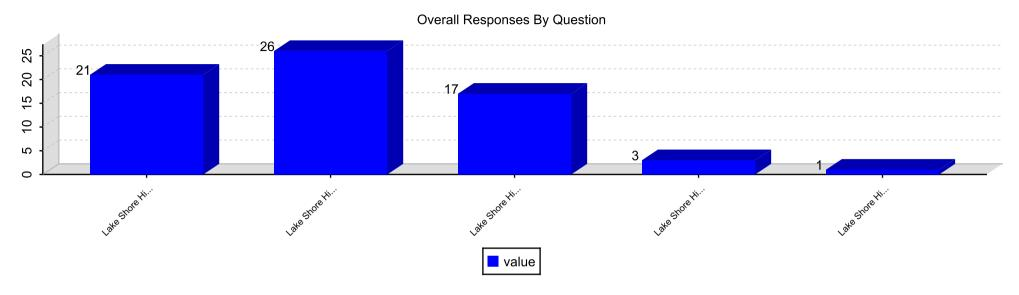


Question 29. Our school provides opportunities for students to participate in activities that interest them.

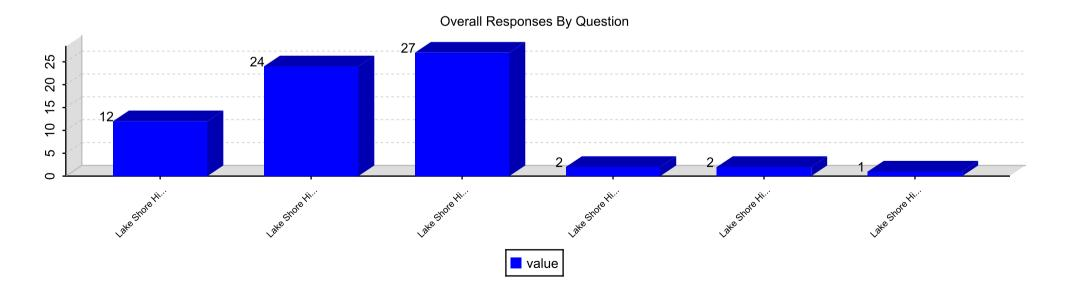


Question 30. Our school ensures that the facilities support student learning.

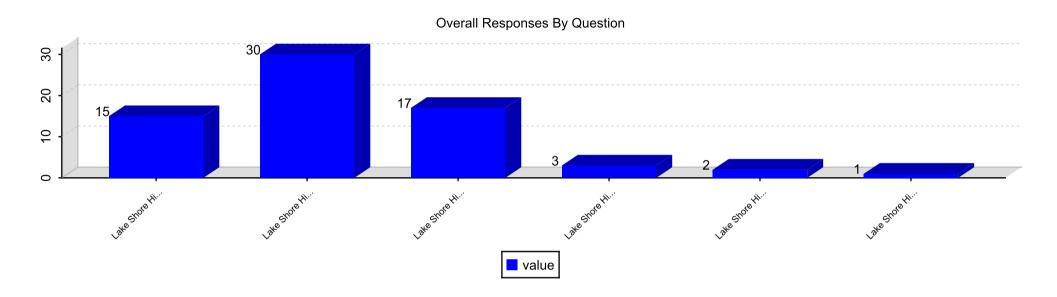




Question 31. Our school ensures the effective use of financial resources.



Question 32. Our school ensures that instructional time is protected and interruptions are minimized.

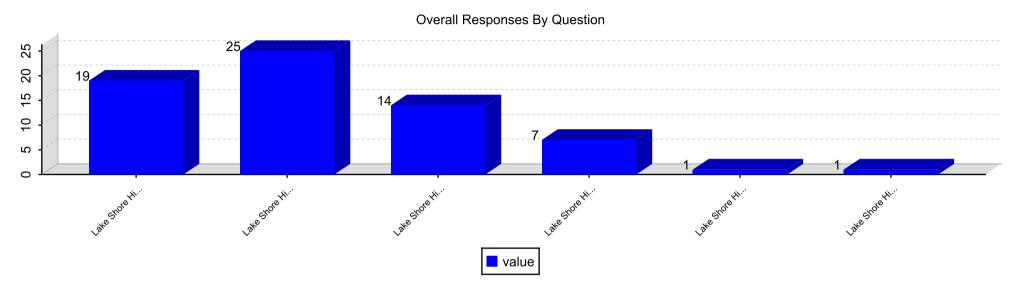


Section: Using Results for Continuous Improvement

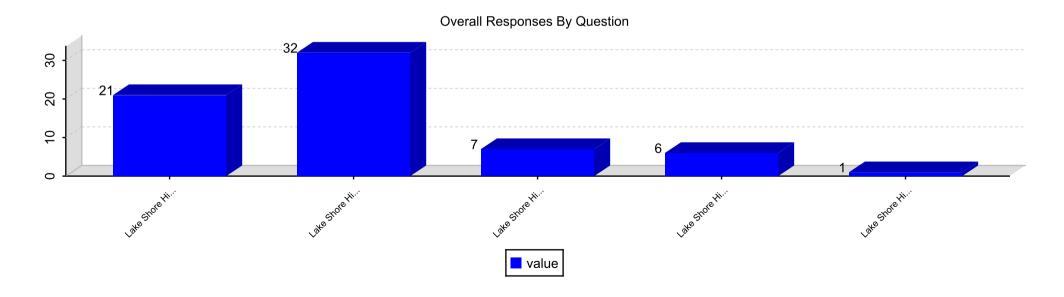
Responses By Question

Question 33. Our school ensures that all staff members monitor and report the achievement of school goals.





Question 34. My child is prepared for success in the next school year.



Question 35. My child has administrators and teachers that monitor and inform me of his/her learning progress.

