

Survey Response Counts

Section: Purpose and Direction

Occasion (In attention			Strongly Agree	Agree	Neutral	Disagree	Strongly	Not Applicable	Total
Question / Institution			%	%	%	%	Disagree %	%	%
1. Our school's purpose	Lake Chara High Cahaal	Average Score	13.73%	62.75%	19.61%	0%	1.96%	1.96%	100%
statement is clearly focused on student	Lake Shore High School	3.8	13.73%	62.75%	19.61%	0%	1.96%	1.96%	100%
success.	Total		13.73%	62.75%	19.61%	0%	1.96%	1.96%	100%
2. Our school's purpose	Average Score		9.8%	29.41%	15.69%	35.29%	5.88%	3.92%	100%
statement is formally reviewed and revised	Lake Shore High School	2.9	9.8%	29.41%	15.69%	35.29%	5.88%	3.92%	100%
with involvement from stakeholders.			9.8%	29.41%	15.69%	35.29%	5.88%	3.92%	100%
3. Our school's purpose	Lake Chara Himb Cabaal	Average Score	9.8%	45.1%	29.41%	7.84%	3.92%	3.92%	100%
statement is based on shared values and	Lake Shore High School	3.37	9.8%	45.1%	29.41%	7.84%	3.92%	3.92%	100%
beliefs that guide decision-making.	Total		9.8%	45.1%	29.41%	7.84%	3.92%	3.92%	100%
4. Our school's purpose	Lake Chara Himb Cabaal	Average Score	11.76%	41.18%	29.41%	9.8%	3.92%	3.92%	100%
statement is supported by the policies and	Lake Shore High School	3.35	11.76%	41.18%	29.41%	9.8%	3.92%	3.92%	100%
practices adopted by the school board or governing body.	To	otal	11.76%	41.18%	29.41%	9.8%	3.92%	3.92%	100%
5. Our school has a	Laka Shara High School	Average Score	7.84%	54.9%	17.65%	17.65%	0%	1.96%	100%
continuous improvement process based on data,	• 3 17		7.84%	54.9%	17.65%	17.65%	0%	1.96%	100%
goals, actions, and measures for growth.	Total		7.84%	54.9%	17.65%	17.65%	0%	1.96%	100%
	Total		10.59%	46.67%	22.35%	14.12%	3.14%	3.14%	100%

Section: Governance and Leadership



One of an Unaditedian			Strongly Agree	Agree	Neutral	Disagree	Strongly	Not Applicable	Total
Question / Institution			%	%	%	%	Disagree %	%	%
6. Our school's governing body or		Average Score	8%	34%	24%	24%	10%	0%	100%
governing body or school board complies	Lake Shore High School	3.06	8%	34%	24%	24%	10%	0%	100%
with all policies, procedures, laws, and regulations.	Total		8%	34%	24%	24%	10%	0%	100%
7. Our school's	Lake Shore High School	Average Score	6%	32%	36%	18%	8%	0%	100%
governing body or school board maintains	Lake Shore High School	3.1	6%	32%	36%	18%	8%	0%	100%
a distinction between its roles and responsibilities and those of school leadership.	То	tal	6%	32%	36%	18%	8%	0%	100%
8. Our school's leaders	Lake Chara Hinb Cabaal	Average Score	18%	52%	20%	6%	4%	0%	100%
support an innovative Lake Shore and collaborative	Lake Shore High School	3.74	18%	52%	20%	6%	4%	0%	100%
culture.	Total		18%	52%	20%	6%	4%	0%	100%
9. Our school's leaders	Lake Shore High School	Average Score	8%	46%	18%	20%	8%	0%	100%
expect staff members to hold all students to high		3.26	8%	46%	18%	20%	8%	0%	100%
academic standards.	То	Total		46%	18%	20%	8%	0%	100%
10. Our school's leaders	Lake Shore High School	Average Score	8%	44%	22%	24%	2%	0%	100%
hold themselves accountable for student	Lake Shore High School	3.32	8%	44%	22%	24%	2%	0%	100%
learning.	То	tal	8%	44%	22%	24%	2%	0%	100%
11. Our school's leaders	Laka Chara High Cahaal	Average Score	12%	52%	16%	14%	6%	0%	100%
hold all staff members accountable for student	Lake Shore High School	3.5	12%	52%	16%	14%	6%	0%	100%
learning.	То	tal	12%	52%	16%	14%	6%	0%	100%
12. Our school's leaders	Lake Chara Hint Cata - 1	Average Score	12%	54%	14%	16%	4%	0%	100%
regularly evaluate staff members on criteria	Lake Shore High School	3.54	12%	54%	14%	16%	4%	0%	100%
members on criteria designed to improve teaching and learning.	То	tal	12%	54%	14%	16%	4%	0%	100%
13. Our school's leaders	Lake Shore High School	Average Score	6%	46%	24%	24%	0%	0%	100%
ensure all staff members use supervisory	Lake Shore right School	3.34	6%	46%	24%	24%	0%	0%	100%
feedback to improve student learning.	То	tal	6%	46%	24%	24%	0%	0%	100%



Overation (Inatitudian			Strongly Agree	Agree	Neutral	_	Strongly	Not Applicable	Total
Question / Institution			%	%	%	%	Disagree %	%	%
14. Our school's leaders	Lake Chara High Cahaal	Average Score	8%	38%	26%	24%	2%	2%	100%
engage effectively with all stakeholders about	engage effectively with all stakeholders about 3.2		8%	38%	26%	24%	2%	2%	100%
the school's purpose and direction.	Total		8%	38%	26%	24%	2%	2%	100%
15. Our school's leaders	Lake Chara High Cahaal	Average Score	10%	52%	28%	6%	2%	2%	100%
provide opportunities for stakeholders to be	3.56		10%	52%	28%	6%	2%	2%	100%
involved in the school.			10%	52%	28%	6%	2%	2%	100%
Total		9.6%	45%	22.8%	17.6%	4.6%	0.4%	100%	

Section: Teaching and Assessing for Learning

Question / Institution			Strongly Agree	Agree	Neutral	Disagree	Strongly	Total
Question/institution			%	%	%	%	Disagree %	%
16. All teachers in our		Average Score	10.2%	40.82%	22.45%	22.45%	4.08%	100%
school monitor and adjust curriculum,	Lake Shore High School	3.31	10.2%	40.82%	22.45%	22.45%	4.08%	100%
instruction, and assessment based on data from student assessments and examination of professional practice.	То	tal	10.2%	40.82%	22.45%	22.45%	4.08%	100%
17. All teachers in our	Lake Shore High School	Average Score	12.24%	34.69%	32.65%	18.37%	2.04%	100%
school personalize instructional strategies	Lake Shore High School	3.37	12.24%	34.69%	32.65%	18.37%	2.04%	100%
and interventions to address individual learning needs of students.	Total		12.24%	34.69%	32.65%	18.37%	2.04%	100%





Overtion / Institution			Strongly Agree	Agree	Neutral	Disagree	Strongly	Total
Question / Institution			%	%	%	%	Disagree %	%
18. All teachers in our		Average Score	14.29%	36.73%	28.57%	18.37%	2.04%	100%
school regularly use instructional strategies	Lake Shore High School	3.43	14.29%	36.73%	28.57%	18.37%	2.04%	100%
that require student collaboration, self- reflection, and development of critical thinking skills.	Total		14.29%	36.73%	28.57%	18.37%	2.04%	100%
19. All teachers in our	Laka Shara High Sahaal	Average Score	12.24%	46.94%	22.45%	16.33%	2.04%	100%
school use a variety of technologies as	Lake Shore High School	3.51	12.24%	46.94%	22.45%	16.33%	2.04%	100%
instructional resources.	Тс	otal	12.24%	46.94%	22.45%	16.33%	2.04%	100%
20. All teachers in our	Lake Shore High School	Average Score	10.2%	42.86%	32.65%	14.29%	0%	100%
school use a process to inform students of their	Lake Shore High School	3.49	10.2%	42.86%	32.65%	14.29%	0%	100%
learning expectations and standards of performance.	Total		10.2%	42.86%	32.65%	14.29%	0%	100%
21. All teachers in our	Later Object Hills Cale and	Average Score	6.12%	40.82%	30.61%	22.45%	0%	100%
school provide students with specific and timely	Lake Shore High School	3.31	6.12%	40.82%	30.61%	22.45%	0%	100%
feedback about their learning.	To	otal	6.12%	40.82%	30.61%	22.45%	0%	100%
22. All teachers in our	Lake Shore High School	Average Score	12.24%	34.69%	34.69%	18.37%	0%	100%
school use multiple types of assessments to	Lake Shore High School	3.41	12.24%	34.69%	34.69%	18.37%	0%	100%
modify instruction and to revise the curriculum.	To	otal	12.24%	34.69%	34.69%	18.37%	0%	100%
23. All teachers in our	Lake Shore High School	Average Score	10.2%	34.69%	28.57%	26.53%	0%	100%
school use consistent common grading and	Lake Shore High School	3.29	10.2%	34.69%	28.57%	26.53%	0%	100%
reporting policies across grade levels and courses based on clearly defined criteria.	To	otal	10.2%	34.69%	28.57%	26.53%	0%	100%



Overation (Institution			Strongly Agree	Agree	Neutral	Disagree	Strongly	Total
Question / Institution			%	%	%	%	Disagree %	%
24. All teachers in our	Laka Ohana Iliah Oakaal	Average Score	22.45%	53.06%	16.33%	8.16%	0%	100%
school participate in collaborative learning	Lake Shore High School	3.9	22.45%	53.06%	16.33%	8.16%	0%	100%
communities that meet both informally and formally across grade levels and content areas.	Total		22.45%	53.06%	16.33%	8.16%	0%	100%
25. All teachers in our	Later Object Hills Calcard	Average Score	12.24%	28.57%	34.69%	24.49%	0%	100%
school have been trained to implement a	Lake Shore High School	3.29	12.24%	28.57%	34.69%	24.49%	0%	100%
frained to implement a formal process that promotes discussion about student learning (e.g., action research, examination of student work, reflection, study teams, and peer coaching).	Total		12.24%	28.57%	34.69%	24.49%	0%	100%
26. In our school,	Lake Shore High School	Average Score	10.2%	32.65%	32.65%	22.45%	2.04%	100%
challenging curriculum and learning	Lake Shore High School	3.27	10.2%	32.65%	32.65%	22.45%	2.04%	100%
experiences provide equity for all students in the development of learning, thinking, and life skills.	To	Total		32.65%	32.65%	22.45%	2.04%	100%
27. In our school, related	Lake Shore High School	Average Score	12.24%	44.9%	28.57%	14.29%	0%	100%
learning support services are provided for	Lake Shore High School	3.55	12.24%	44.9%	28.57%	14.29%	0%	100%
all students based on their needs.	То	tal	12.24%	44.9%	28.57%	14.29%	0%	100%
28. In our school, a	Lake Chara High Cab1	Average Score	10.2%	42.86%	26.53%	14.29%	6.12%	100%
	Lake Shore High School	3.37	10.2%	42.86%	26.53%	14.29%	6.12%	100%
	To	tal	10.2%	42.86%	26.53%	14.29%	6.12%	100%



Overtion / In attitudion			Strongly Agree	Agree	Neutral	Disagree	Strongly	Total
Question / Institution			%	%	%	%	Disagree %	%
29. In our school, all		Average Score	8.16%	38.78%	30.61%	18.37%	4.08%	100%
staff members use student data to address	Lake Shore High School	3.29	8.16%	38.78%	30.61%	18.37%	4.08%	100%
the unique learning needs of all students.	Total		8.16%	38.78%	30.61%	18.37%	4.08%	100%
30. In our school, staff	Later Object District	Average Score	6.12%	36.73%	28.57%	26.53%	2.04%	100%
members provide peer	Lake Shore High School	3.18	6.12%	36.73%	28.57%	26.53%	2.04%	100%
coaching to teachers.	To	otal	6.12%	36.73%	28.57%	26.53%	2.04%	100%
31. In our school, a	Laka Chara Himb Cabaal	Average Score	8.16%	24.49%	30.61%	22.45%	14.29%	100%
formal process is in place to support new	Lake Shore High School	2.9	8.16%	24.49%	30.61%	22.45%	14.29%	100%
staff members in their professional practice.	Total		8.16%	24.49%	30.61%	22.45%	14.29%	100%
32. In our school, all	Lake Chare High Cohool	Average Score	12.24%	36.73%	24.49%	26.53%	0%	100%
staff members participate in continuous	Lake Shore High School	3.35	12.24%	36.73%	24.49%	26.53%	0%	100%
professional learning based on identified needs of the school.	Total		12.24%	36.73%	24.49%	26.53%	0%	100%
33. In our school, a		Average Score	10.2%	44.9%	22.45%	20.41%	2.04%	100%
professional learning program is designed to	Lake Shore High School	3.41	10.2%	44.9%	22.45%	20.41%	2.04%	100%
build capacity among all professional and support staff members.	To	otal	10.2%	44.9%	22.45%	20.41%	2.04%	100%
34. In our school, all	Later Obarra Hilada Oakaral	Average Score	4.08%	32.65%	42.86%	18.37%	2.04%	100%
school personnel regularly engage	Lake Shore High School	3.18	4.08%	32.65%	42.86%	18.37%	2.04%	100%
families in their children's learning progress.	Total		4.08%	32.65%	42.86%	18.37%	2.04%	100%
35. In our school, all	In our school, all		8.16%	46.94%	32.65%	8.16%	4.08%	100%
stakeholders are Lake Shore High Scl informed of policies,		3.47	8.16%	46.94%	32.65%	8.16%	4.08%	100%
processes, and		otal	8.16%	46.94%	32.65%	8.16%	4.08%	100%
	Total		10.61%	38.78%	29.18%	19.08%	2.35%	100%



Section: Resources and Support Systems

Question / Institution			Strongly Agree	Agree	Neutral	Disagree	Strongly Disagree	Total
addition/motitation			%	%	%	%	%	%
36. Our school provides		Average Score	25%	52.08%	10.42%	10.42%	2.08%	100%
qualified staff members to support student	Lake Shore High School	3.88	25%	52.08%	10.42%	10.42%	2.08%	100%
learning.	To	tal	25%	52.08%	10.42%	10.42%	2.08%	100%
37. Our school provides		Average Score	12.5%	52.08%	27.08%	8.33%	0%	100%
instructional time and resources to support our	Lake Shore High School	3.69	12.5%	52.08%	27.08%	8.33%	0%	100%
school's goals and priorities.	To	otal	12.5%	52.08%	27.08%	8.33%	0%	100%
38. Our school provides	Lake Chara High Cahaal	Average Score	6.25%	41.67%	22.92%	14.58%	14.58%	100%
sufficient material resources to meet	Lake Shore High School	3.1	6.25%	41.67%	22.92%	14.58%	14.58%	100%
student needs.	To	Total		41.67%	22.92%	14.58%	14.58%	100%
39. Our school provides	Lake Shore High School	Average Score	10.42%	47.92%	20.83%	14.58%	6.25%	100%
protected instructional		3.42	10.42%	47.92%	20.83%	14.58%	6.25%	100%
time.	Total		10.42%	47.92%	20.83%	14.58%	6.25%	100%
40. Our school provides	Laka Chara High Cahaal	Average Score	10.42%	52.08%	25%	10.42%	2.08%	100%
a variety of information resources to support	Lake Shore High School	3.58	10.42%	52.08%	25%	10.42%	2.08%	100%
student learning.	To	otal	10.42%	52.08%	25%	10.42%	2.08%	100%
41. Our school provides	Lake Shore High School	Average Score	14.58%	50%	22.92%	8.33%	4.17%	100%
a plan for the acquisition and support of	Lake Shore High School	3.62	14.58%	50%	22.92%	8.33%	4.17%	100%
technology to support student learning.	Тс	otal	14.58%	50%	22.92%	8.33%	4.17%	100%
42. Our school provides a plan for the acquisition and support of	Laka Shara High Sahaal	Average Score	10.42%	41.67%	39.58%	8.33%	0%	100%
	Lake Shore High School	3.54	10.42%	41.67%	39.58%	8.33%	0%	100%
technology to support the school's operational needs.	To	otal	10.42%	41.67%	39.58%	8.33%	0%	100%



Question / Institution			Strongly Agree	Agree	Neutral	Disagree	Strongly	Total
Question / Institution			%	%	%	%	Disagree %	%
43. Our school provides	Laka Chara Himb Cabaal	Average Score	8.33%	45.83%	22.92%	14.58%	8.33%	100%
high quality student support services (e.g.,	Lake Shore High School	3.31	8.33%	45.83%	22.92%	14.58%	8.33%	100%
counseling, referrals, educational, and career planning).	Total		8.33%	45.83%	22.92%	14.58%	8.33%	100%
44. Our school provides	Laka Chara High Cahaal	Average Score	22.92%	64.58%	6.25%	4.17%	2.08%	100%
opportunities for students to participate in	Lake Shore High School	4.02	22.92%	64.58%	6.25%	4.17%	2.08%	100%
activities that interest them.	Total		22.92%	64.58%	6.25%	4.17%	2.08%	100%
45. Our school maintains	Laka Chara High Cahaal	Average Score	14.58%	47.92%	27.08%	8.33%	2.08%	100%
facilities that support	Lake Shore High School	3.65	14.58%	47.92%	27.08%	8.33%	2.08%	100%
student learning.	То	tal	14.58%	47.92%	27.08%	8.33%	2.08%	100%
46. Our school maintains	Laka Chara High Cahaal	Average Score	10.42%	50%	22.92%	10.42%	6.25%	100%
facilities that contribute	Lake Shore High School	3.48	10.42%	50%	22.92%	10.42%	6.25%	100%
to a safe environment. Total		10.42%	50%	22.92%	10.42%	6.25%	100%	
Total			13.26%	49.62%	22.54%	10.23%	4.36%	100%

Section: Using Results for Continuous Improvement

Question / Institution	Question / Institution			Agree	Neutral	Disagree	Strongly Disagree	Total
			%	%	%	%	%	%
47. Our school uses	Laka Chara High Cahaal	Average Score	4.17%	54.17%	22.92%	16.67%	2.08%	100%
multiple assessment measures to determine	Lake Shore High School	3.42	4.17%	54.17%	22.92%	16.67%	2.08%	100%
student learning and school performance.	Total		4.17%	54.17%	22.92%	16.67%	2.08%	100%
48. Our school employs	Lake Shore High School	Average Score	6.25%	35.42%	27.08%	27.08%	4.17%	100%
consistent assessment measures across	Lake Shore High School	3.12	6.25%	35.42%	27.08%	27.08%	4.17%	100%
classrooms and Courses.		tal	6.25%	35.42%	27.08%	27.08%	4.17%	100%





Ourseliem / Impaignation			Strongly Agree	Agree	Neutral	Disagree	Strongly	Total
Question / Institution			%	%	%	%	Disagree %	- %
49. Our school has a		Average Score	10.42%	29.17%	25%	31.25%	4.17%	100%
systematic process for collecting, analyzing,	Lake Shore High School	3.1	10.42%	29.17%	25%	31.25%	4.17%	100%
and using data.	To	tal	10.42%	29.17%	25%	31.25%	4.17%	100%
50. Our school ensures	Lake Chara High Cahaal	Average Score	8.33%	18.75%	20.83%	43.75%	8.33%	100%
all staff members are trained in the evaluation.	Lake Shore High School	2.75	8.33%	18.75%	20.83%	43.75%	8.33%	100%
interpretation, and use of data.	Total		8.33%	18.75%	20.83%	43.75%	8.33%	100%
51. Our school uses data	Laka Chara High Cahaal	Average Score	4.17%	41.67%	20.83%	27.08%	6.25%	100%
to monitor student readiness and success	Lake Shore High School	3.1	4.17%	41.67%	20.83%	27.08%	6.25%	100%
at the next level.	Тс	tal	4.17%	41.67%	20.83%	27.08%	6.25%	100%
52. Our school leaders	Lake Shore High School	Average Score	6.25%	50%	25%	16.67%	2.08%	100%
monitor data related to	Lake Shore High School	3.42	6.25%	50%	25%	16.67%	2.08%	100%
student achievement.	To	tal	6.25%	50%	25%	16.67%	2.08%	100%
53. Our school leaders	Laka Chara High Cahaal	Average Score	8.33%	37.5%	41.67%	12.5%	0%	100%
monitor data related to school continuous	Lake Shore High School	3.42	8.33%	37.5%	41.67%	12.5%	0%	100%
		tal	8.33%	37.5%	41.67%	12.5%	0%	100%
	Total		6.85%	38.1%	26.19%	25%	3.87%	100%

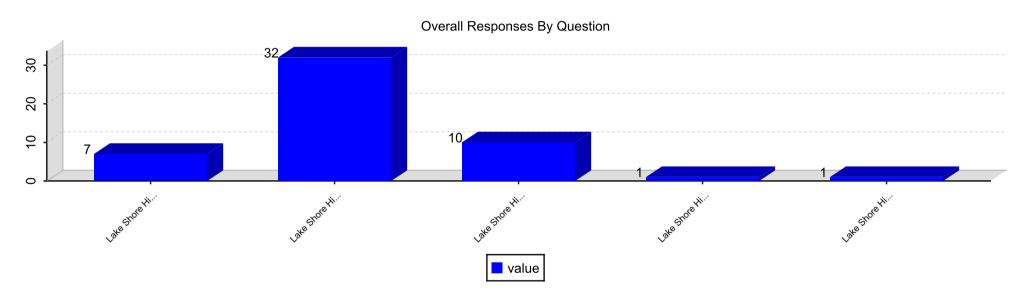


Responses By Section and Question

Section: Purpose and Direction

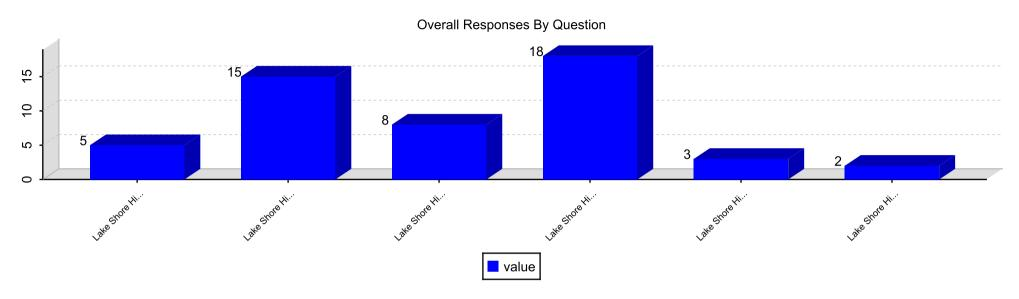
Responses By Question

Question 1. Our school's purpose statement is clearly focused on student success.

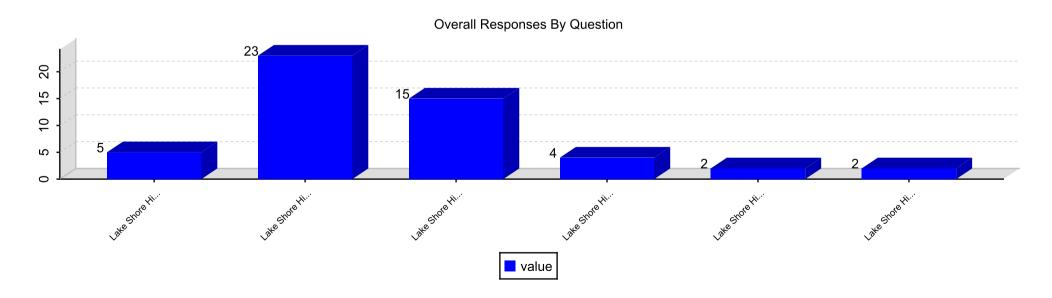


Question 2. Our school's purpose statement is formally reviewed and revised with involvement from stakeholders.

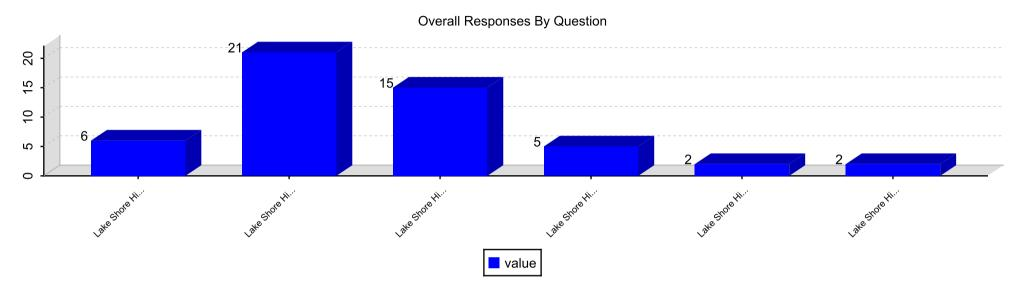




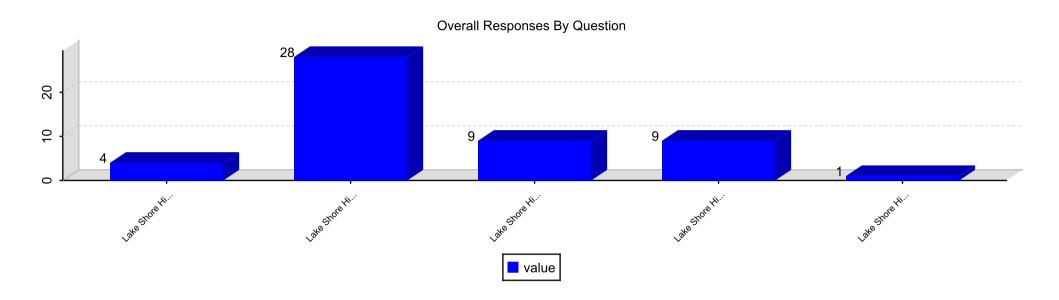
Question 3. Our school's purpose statement is based on shared values and beliefs that guide decision-making.



Question 4. Our school's purpose statement is supported by the policies and practices adopted by the school board or governing body.



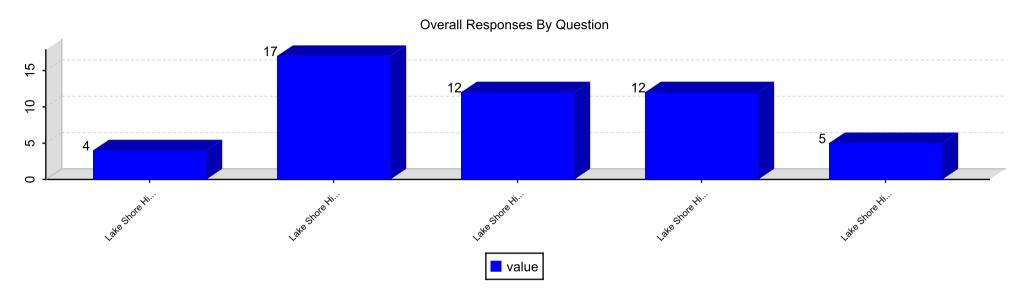
Question 5. Our school has a continuous improvement process based on data, goals, actions, and measures for growth.



Section: Governance and Leadership

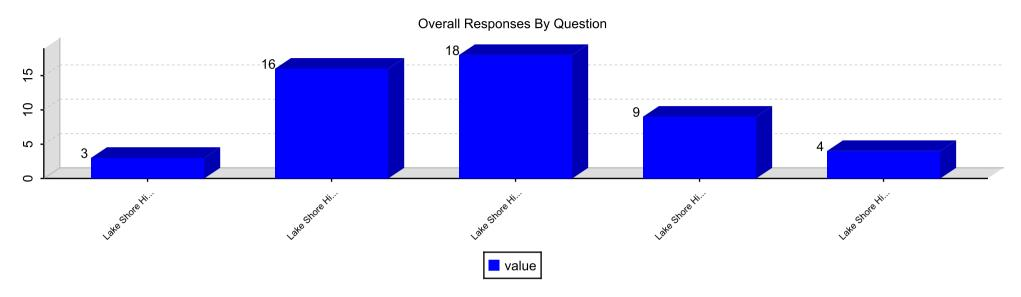
Responses By Question

Question 6. Our school's governing body or school board complies with all policies, procedures, laws, and regulations.

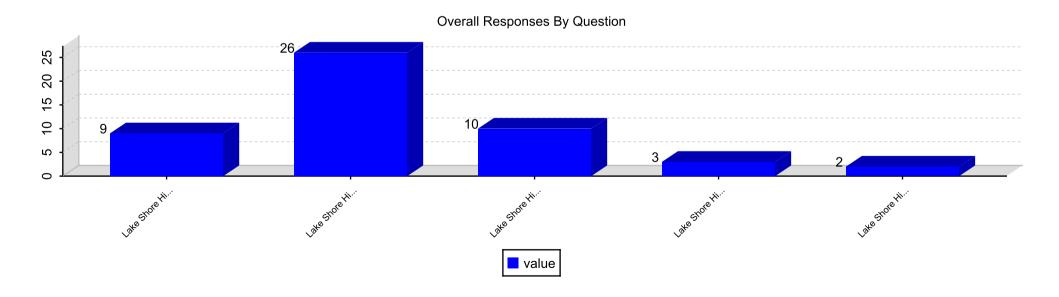


Question 7. Our school's governing body or school board maintains a distinction between its roles and responsibilities and those of school leadership.

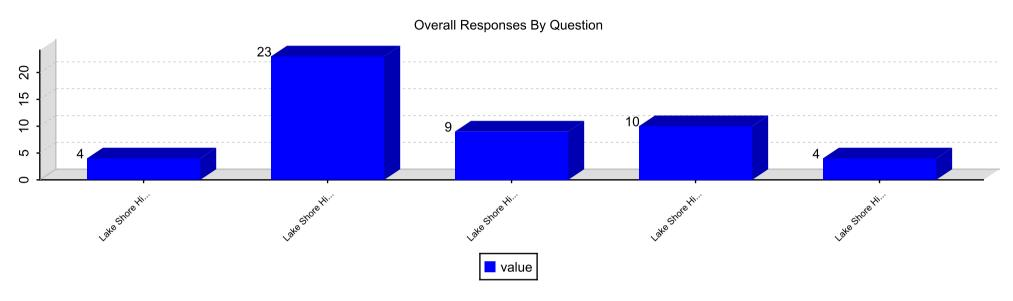




Question 8. Our school's leaders support an innovative and collaborative culture.

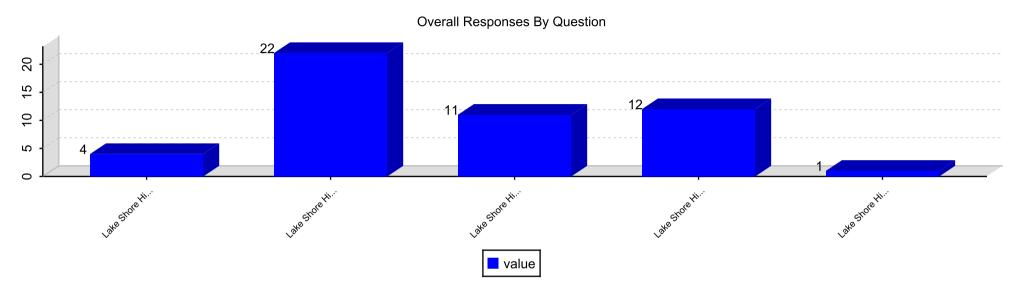


Question 9. Our school's leaders expect staff members to hold all students to high academic standards.

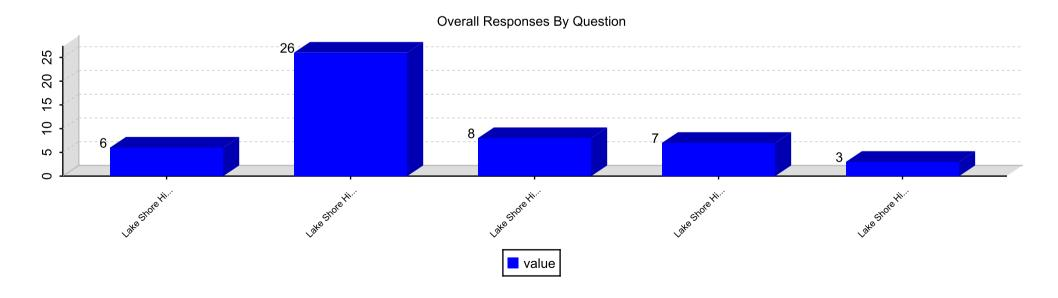


Question 10. Our school's leaders hold themselves accountable for student learning.

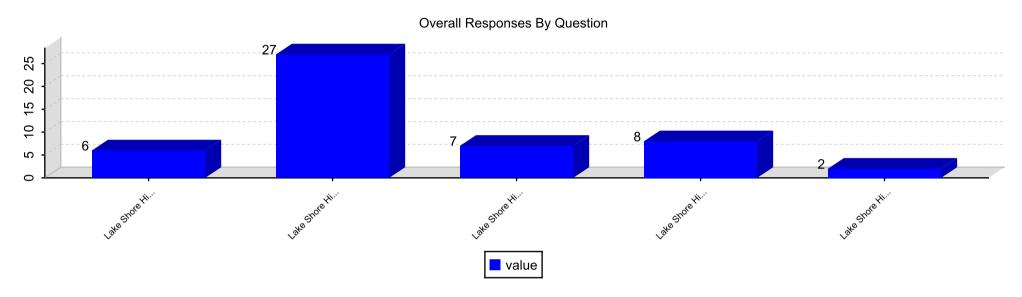




Question 11. Our school's leaders hold all staff members accountable for student learning.

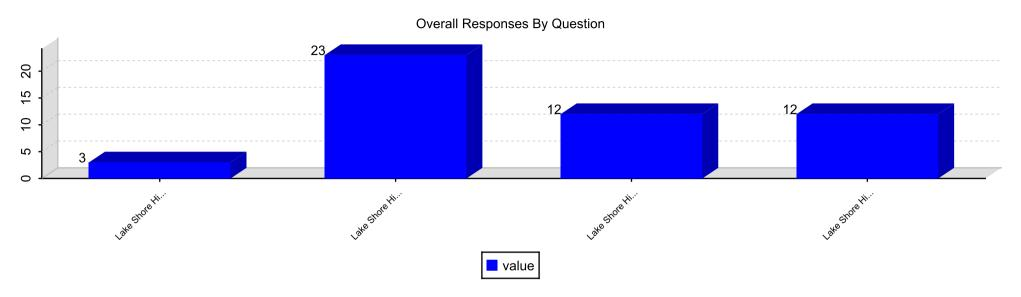


Question 12. Our school's leaders regularly evaluate staff members on criteria designed to improve teaching and learning.

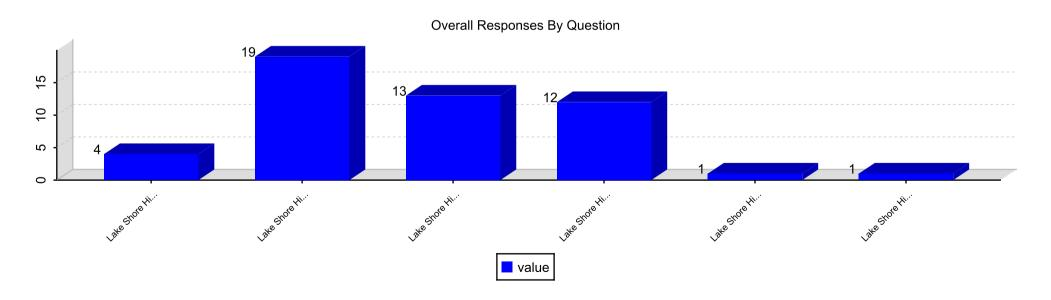


Question 13. Our school's leaders ensure all staff members use supervisory feedback to improve student learning.

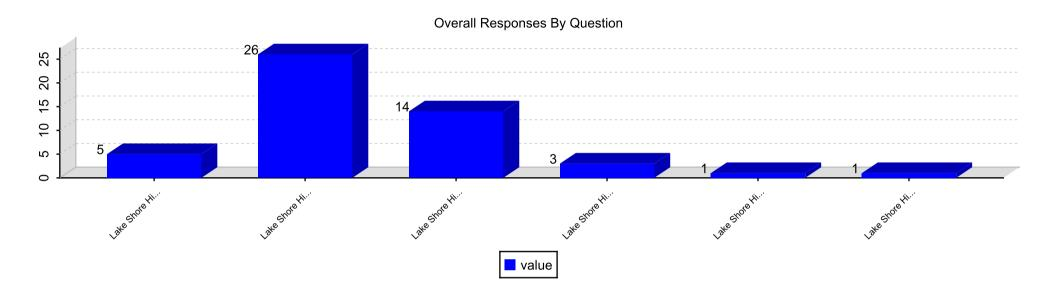




Question 14. Our school's leaders engage effectively with all stakeholders about the school's purpose and direction.



Question 15. Our school's leaders provide opportunities for stakeholders to be involved in the school.

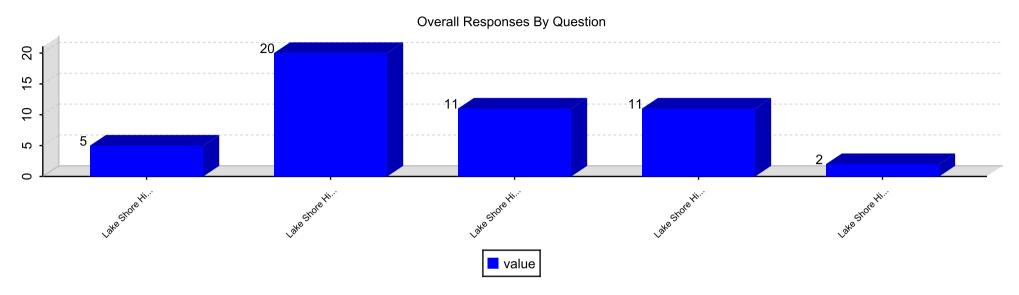


Section: Teaching and Assessing for Learning

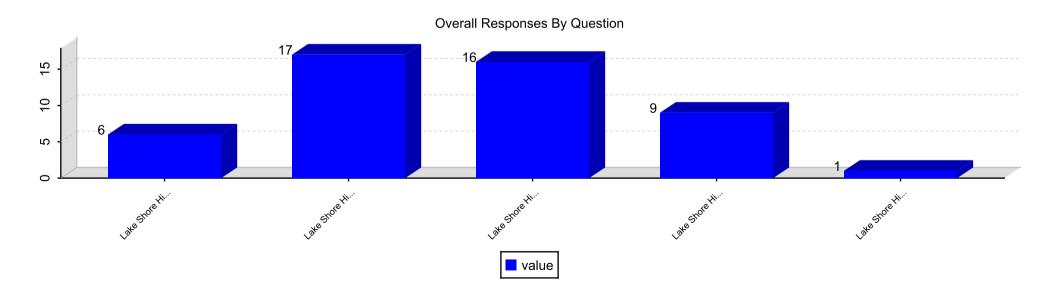
Responses By Question

Question 16. All teachers in our school monitor and adjust curriculum, instruction, and assessment based on data from student assessments and examination of professional practice.

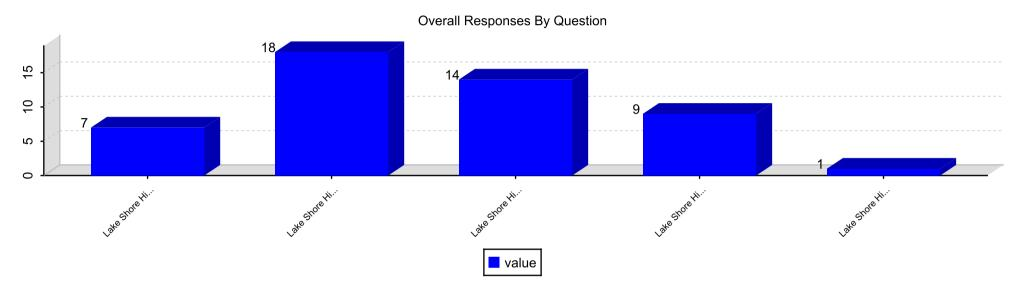




Question 17. All teachers in our school personalize instructional strategies and interventions to address individual learning needs of students.

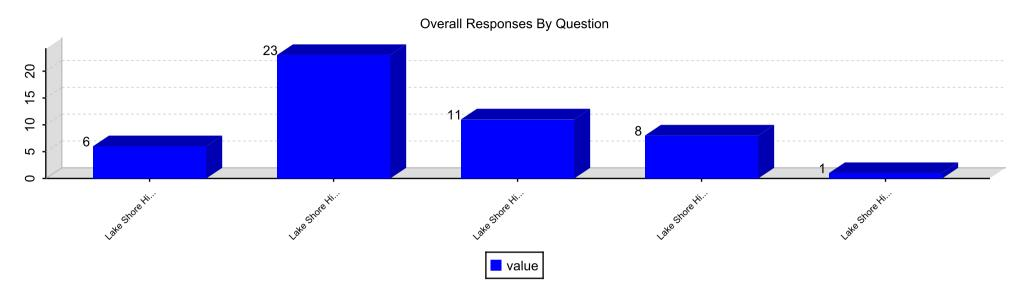


Question 18. All teachers in our school regularly use instructional strategies that require student collaboration, self-reflection, and development of critical thinking skills.

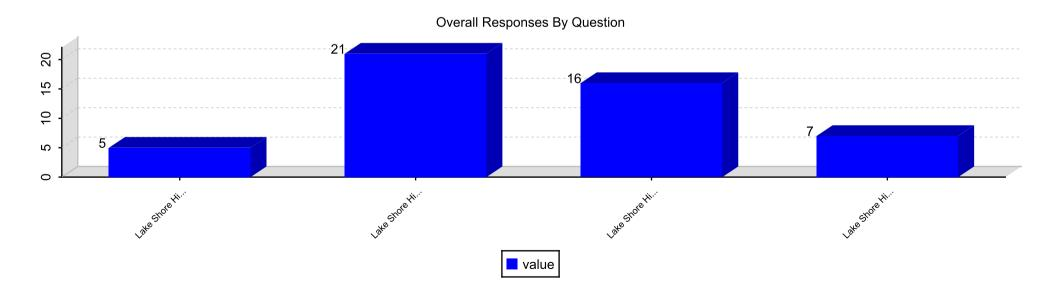


Question 19. All teachers in our school use a variety of technologies as instructional resources.

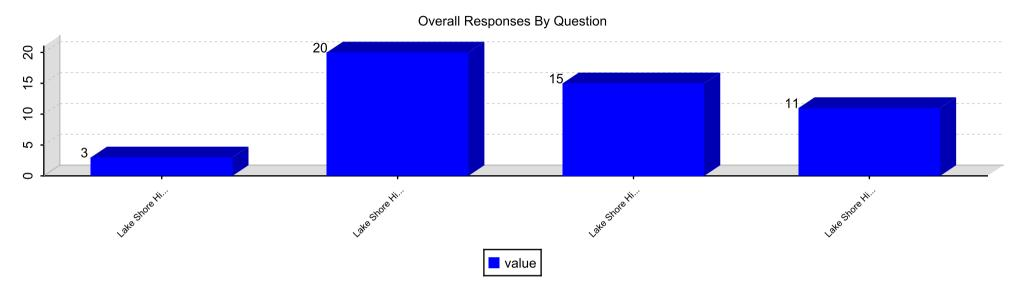




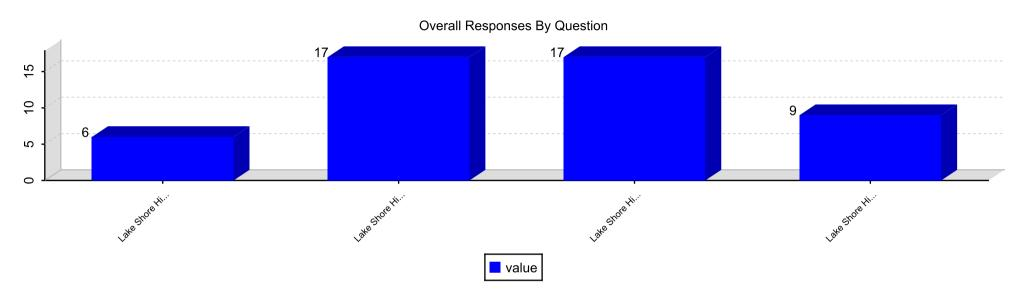
Question 20. All teachers in our school use a process to inform students of their learning expectations and standards of performance.



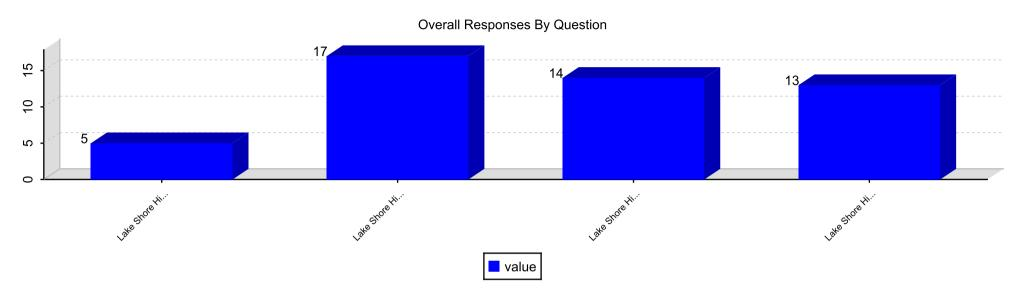
Question 21. All teachers in our school provide students with specific and timely feedback about their learning.



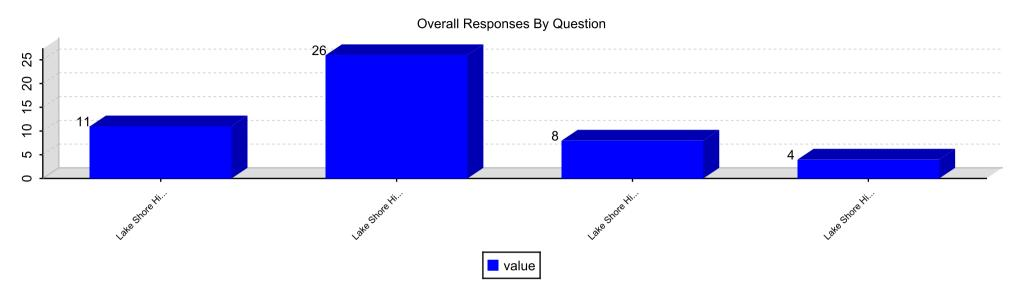
Question 22. All teachers in our school use multiple types of assessments to modify instruction and to revise the curriculum.



Question 23. All teachers in our school use consistent common grading and reporting policies across grade levels and courses based on clearly defined criteria.

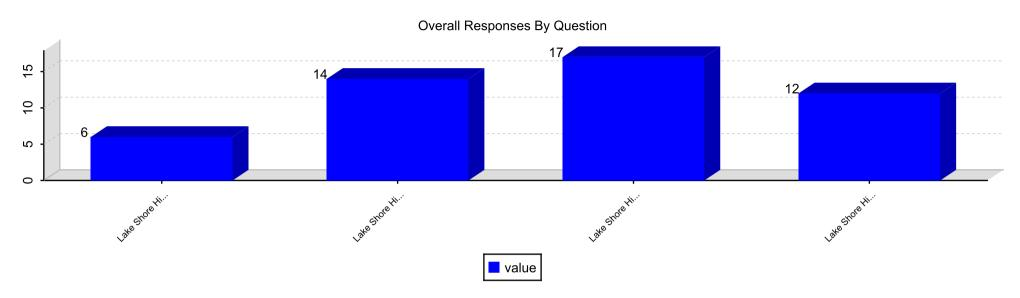


Question 24. All teachers in our school participate in collaborative learning communities that meet both informally and formally across grade levels and content areas.



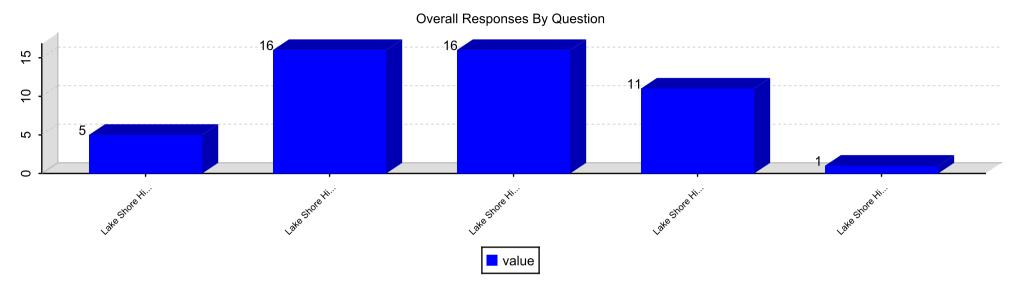
Question 25. All teachers in our school have been trained to implement a formal process that promotes discussion about student learning (e.g., action research, examination of student work, reflection, study teams, and peer coaching).



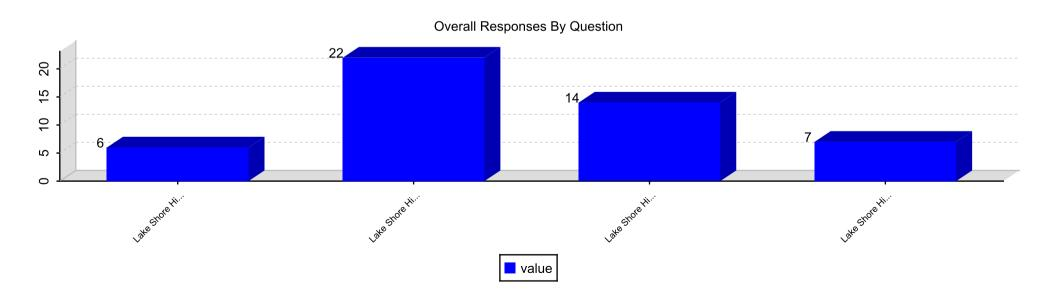


Question 26. In our school, challenging curriculum and learning experiences provide equity for all students in the development of learning, thinking, and life skills.

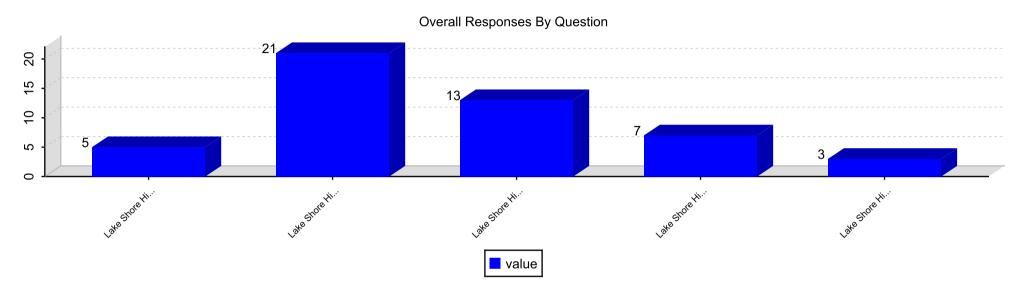




Question 27. In our school, related learning support services are provided for all students based on their needs.

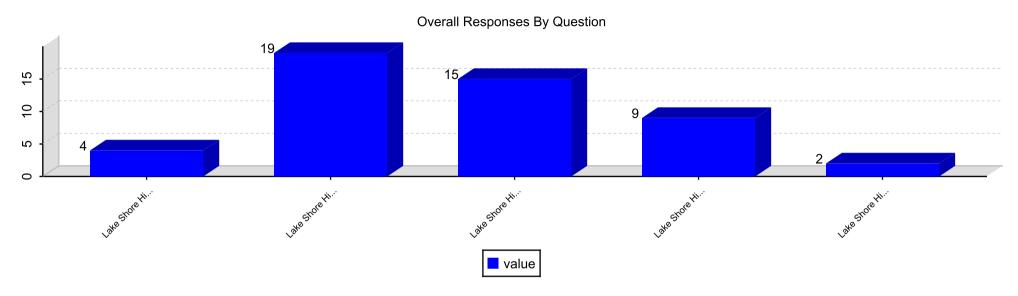


Question 28. In our school, a formal structure exists so that each student is well known by at least one adult advocate in the school who supports that student's educational experience.

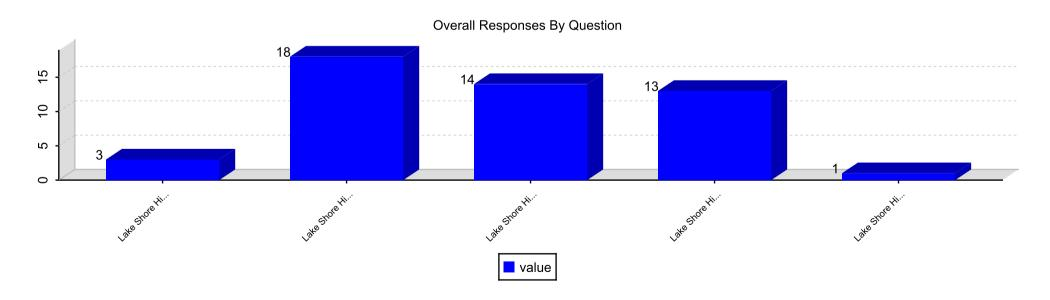


Question 29. In our school, all staff members use student data to address the unique learning needs of all students.

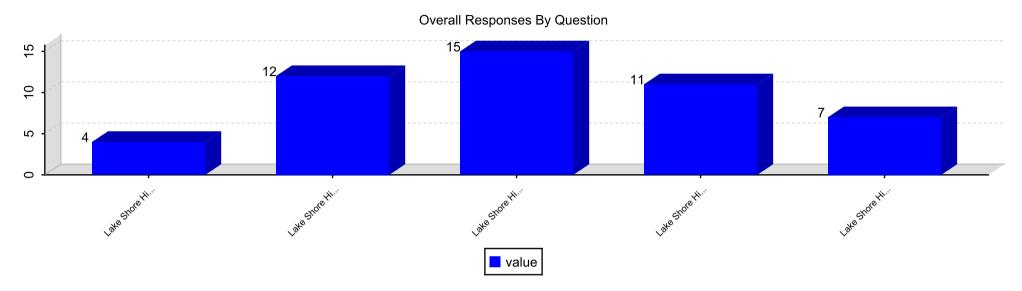




Question 30. In our school, staff members provide peer coaching to teachers.

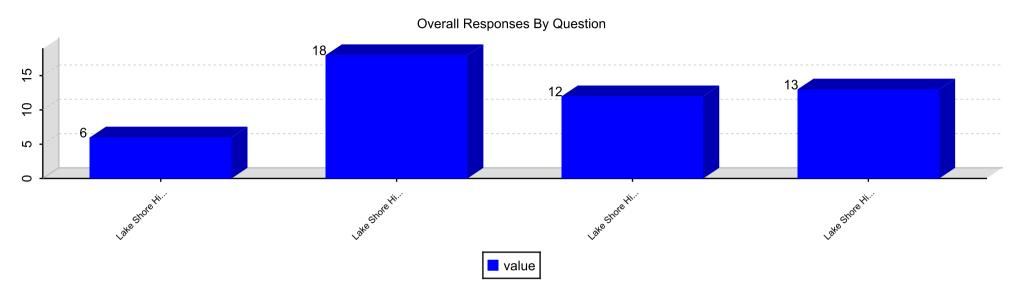


Question 31. In our school, a formal process is in place to support new staff members in their professional practice.

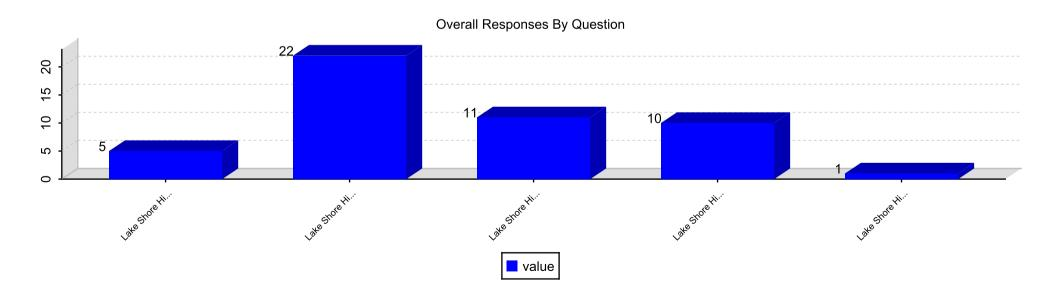


Question 32. In our school, all staff members participate in continuous professional learning based on identified needs of the school.

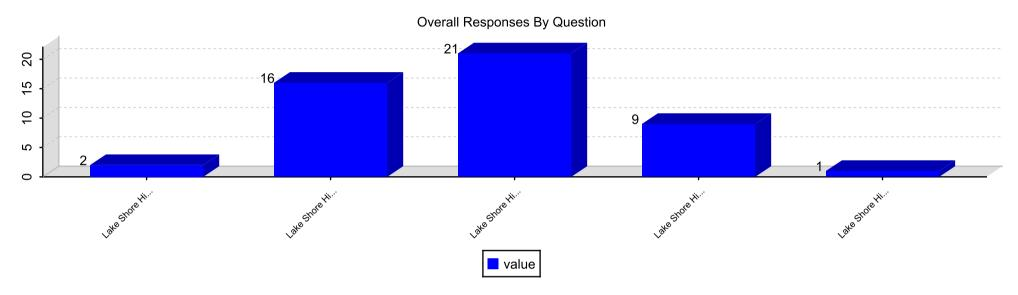




Question 33. In our school, a professional learning program is designed to build capacity among all professional and support staff members.

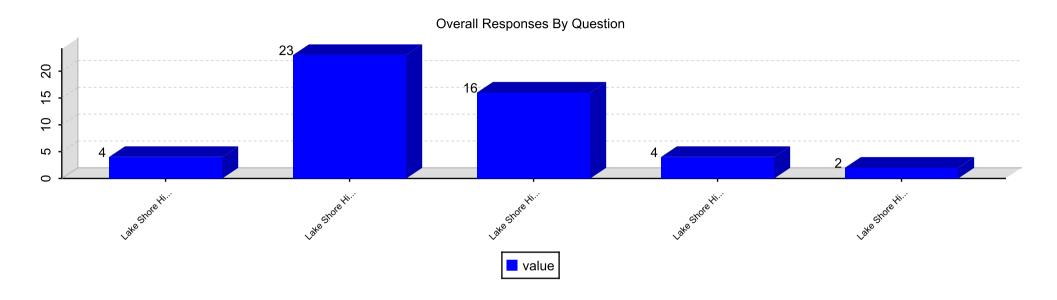


Question 34. In our school, all school personnel regularly engage families in their children's learning progress.



Question 35. In our school, all stakeholders are informed of policies, processes, and procedures related to grading and reporting.



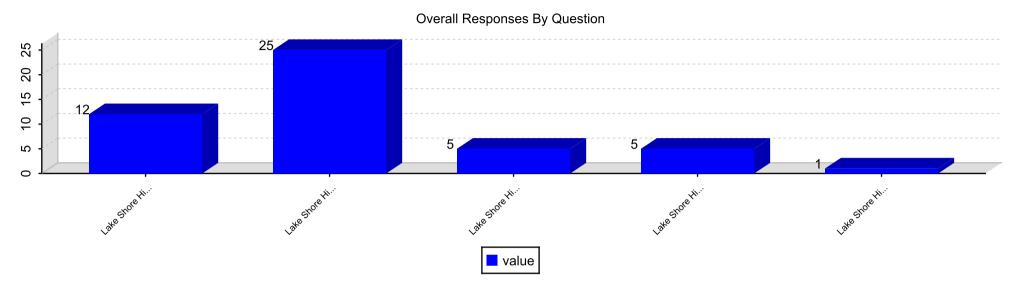


Section: Resources and Support Systems

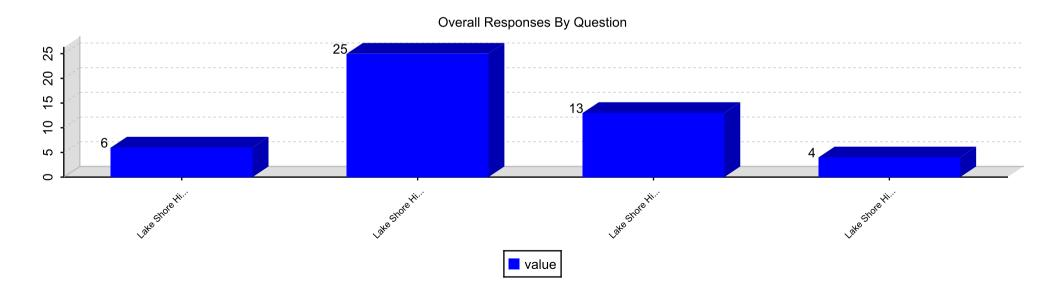
Responses By Question

Question 36. Our school provides qualified staff members to support student learning.

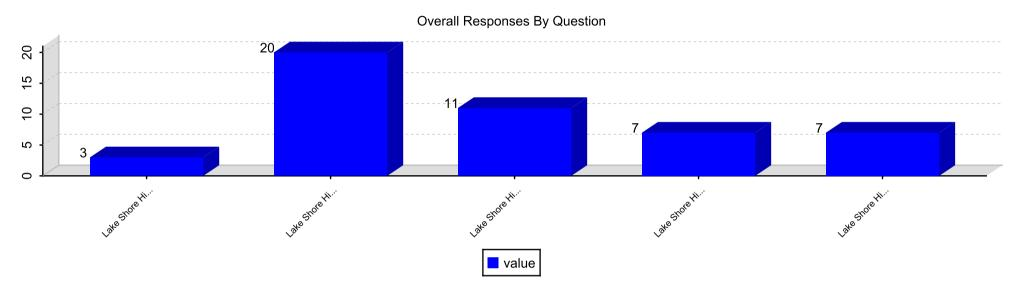




Question 37. Our school provides instructional time and resources to support our school's goals and priorities.

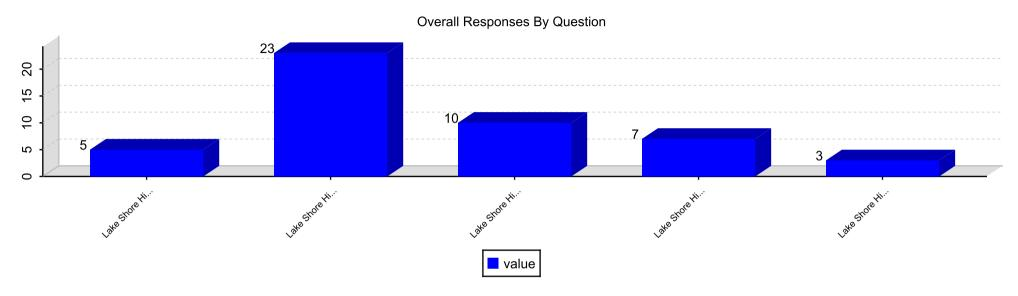


Question 38. Our school provides sufficient material resources to meet student needs.

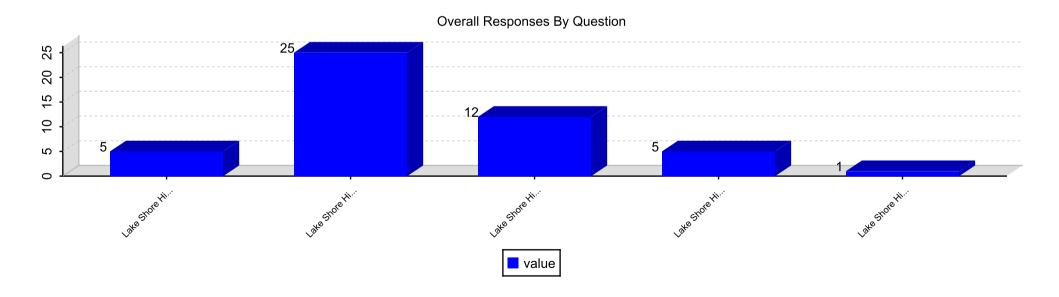


Question 39. Our school provides protected instructional time.

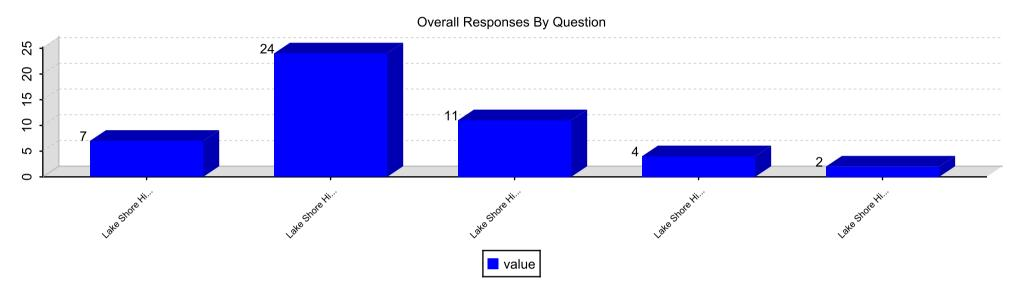




Question 40. Our school provides a variety of information resources to support student learning.

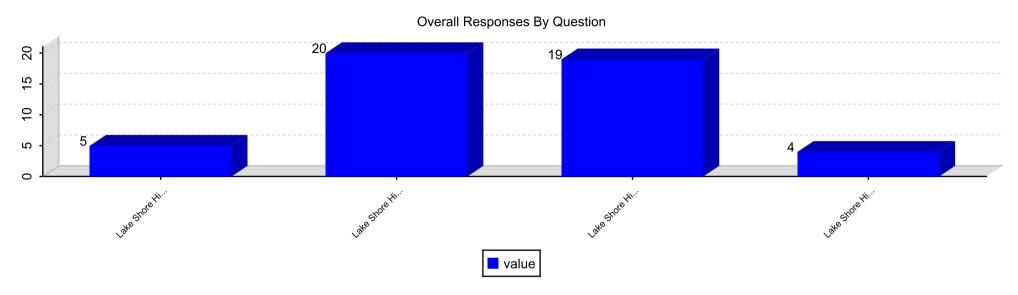


Question 41. Our school provides a plan for the acquisition and support of technology to support student learning.

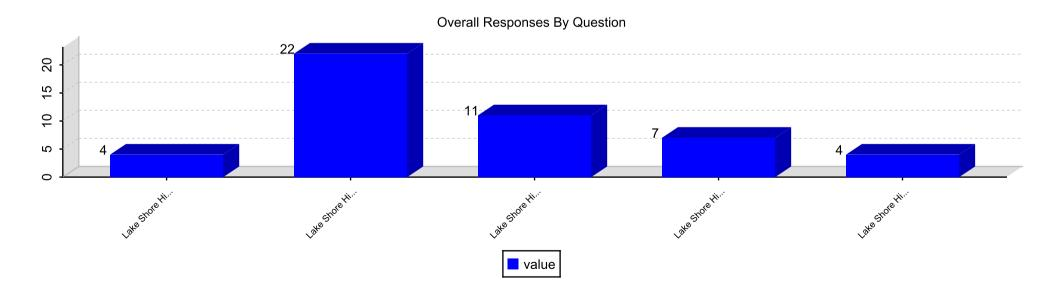


Question 42. Our school provides a plan for the acquisition and support of technology to support the school's operational needs.

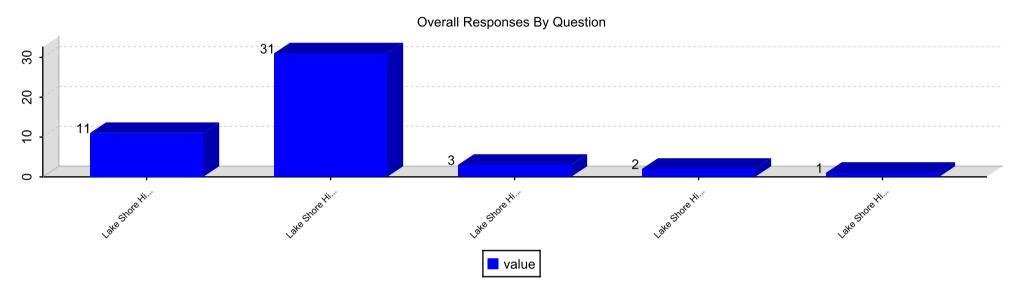




Question 43. Our school provides high quality student support services (e.g., counseling, referrals, educational, and career planning).

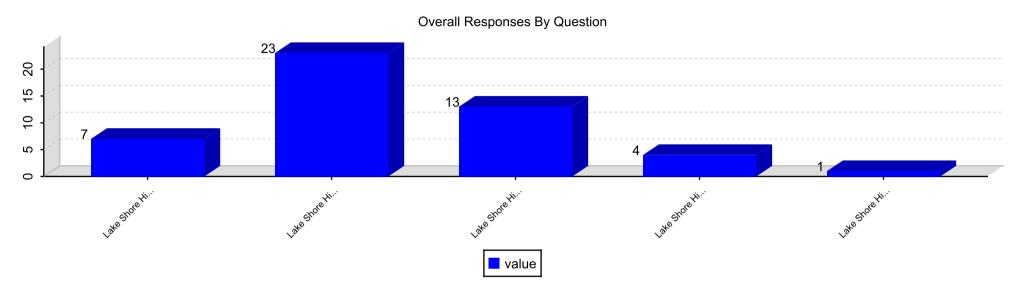


Question 44. Our school provides opportunities for students to participate in activities that interest them.

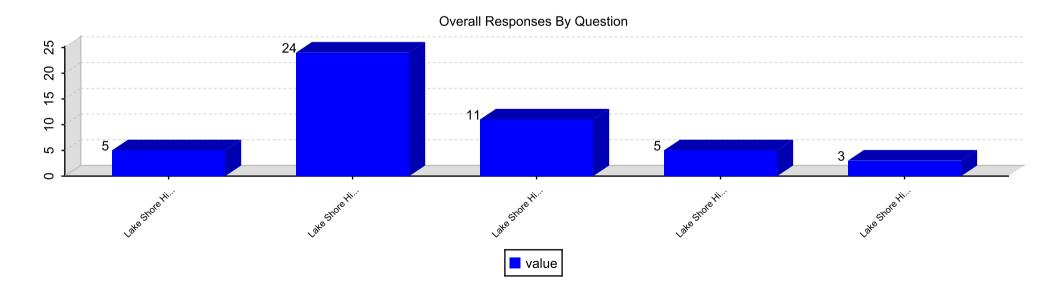


Question 45. Our school maintains facilities that support student learning.





Question 46. Our school maintains facilities that contribute to a safe environment.

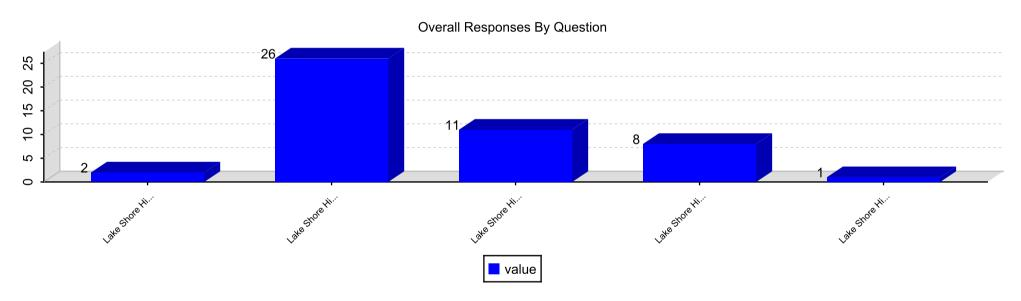




Section: Using Results for Continuous Improvement

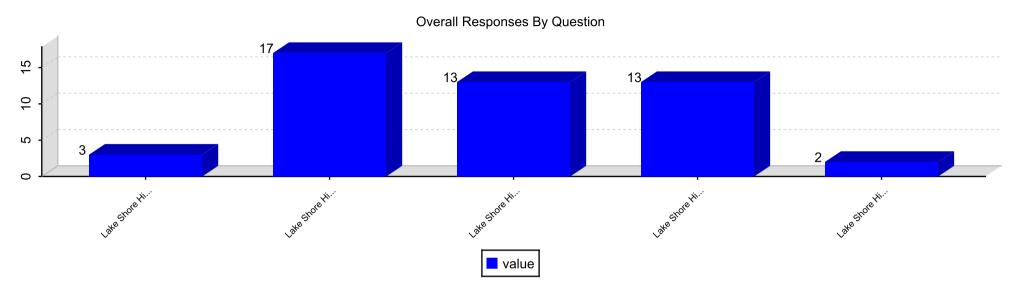
Responses By Question

Question 47. Our school uses multiple assessment measures to determine student learning and school performance.

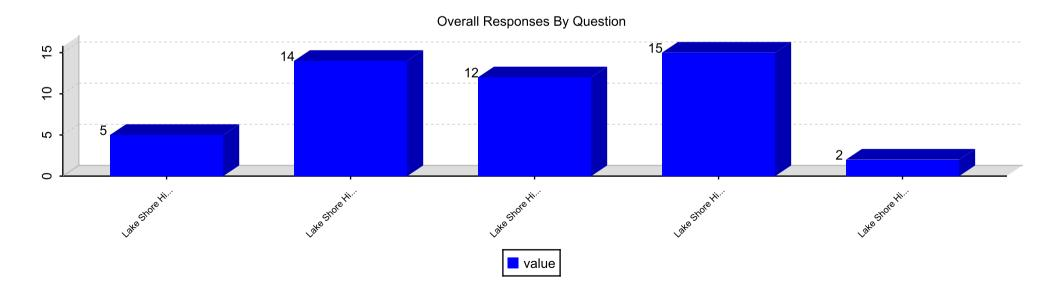


Question 48. Our school employs consistent assessment measures across classrooms and courses.

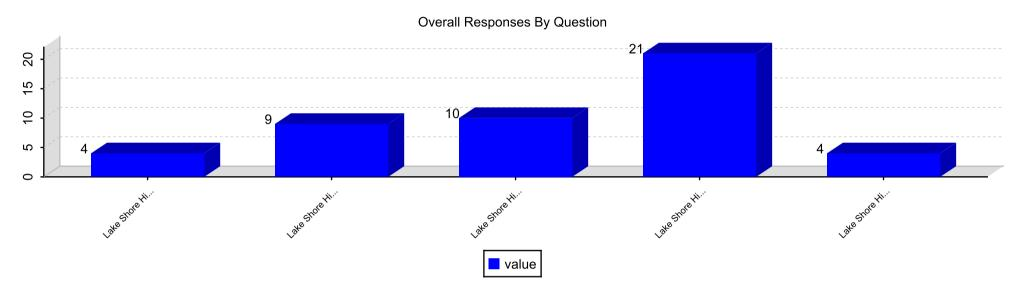




Question 49. Our school has a systematic process for collecting, analyzing, and using data.

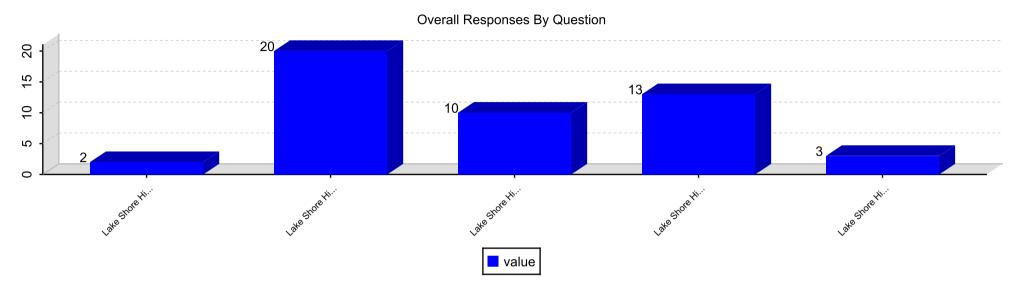


Question 50. Our school ensures all staff members are trained in the evaluation, interpretation, and use of data.

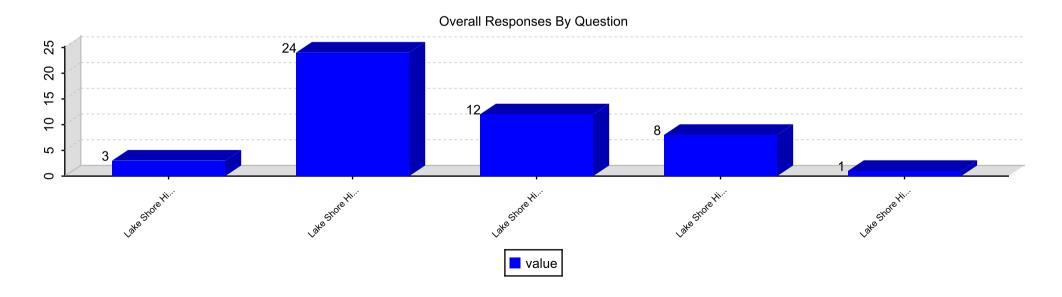


Question 51. Our school uses data to monitor student readiness and success at the next level.





Question 52. Our school leaders monitor data related to student achievement.



Question 53. Our school leaders monitor data related to school continuous improvement goals.

